DHANALAKSHMI SRINIVASAN ENGINEERING COLLEGE, PERAMBALUR DEPARTMENT OF ELECTRONICS & COMMUNICATION ENGINEERING

EC6018 MULTIMEDIA COMPRESSION & COMMUNICATION UNIT I MULTIMEDIA COMPONENTS

<u> PART – A</u>

- 1. What are the responsibilities of interface and information designers in the development of a multimedia project? (A/M 15)
 - ✓ An interface designer is responsible for: i) creating software device that organizes content, allows users to access or modify content and present that content on the screen, ii) building a user friendly interface.
 - ✓ Information designers, who structure content, determine user pathways and feedback and select presentation media.

2. List the features of multimedia. (A/M 14)

- ✓ A Multimedia system has four basic characteristics:
 - Multimedia systems must be computer controlled.
 - Multimedia systems are integrated.
 - The information they handle must be represented digitally.
 - The interface to the final presentation of media is usually interactive.

3. What are the multimedia components? (A/M 17)

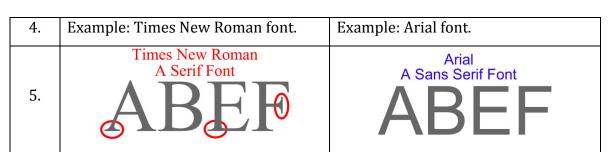
- ✓ Text, Audio, Images, Animations, Video and interactive content are the multimedia components.
- ✓ The first multimedia element is text. Text is the most common multimedia element.

4. Differentiate Serif and Sans serif fonts. (N/D 16, A/M 16, N/D 15)

Answer:

S.No.	Serif fonts	Sans serif fonts
1.	A font that has decorative corners or stands at the corners is called Serif.	The ones without such decorative corners are called Sans Serif (No Serif) fonts.
2.	Serif stands for stroke or line	Sans means "without". So Sans Serif font means font without strokes or lines.
3.	Serif fonts have the extra stroke or decorative design on the end of letters.	Sans-Serif doesn't have any such design or stroke.

DSEC/ECE/QB



5. Write any two advantages of MIDI over digital audio. (A/M 15)

- ✓ Both are digital audio files, and the main difference is the way they produce sound.
- ✓ MIDI files are much more compact than digital audio files.
- ✓ MIDI files embedded in web pages load and play more quickly than their digital equivalent.
- ✓ MIDI data is completely editable. A particular instrument can be removed from the song and/or a particular instrument can be changed by another just by selecting it.
- ✓ MIDI files may sound better than digital audio files if the MIDI sound source you are using his of high quality.

6. How are GIF images generated? (A/M 16)

- ✓ Upload images: Click the upload button and select as many images as you want.
- ✓ Arrange images: Drag and drop the images selected until it ordered correctly.
- ✓ Adjust options: Adjust the Delay until the speed of your GIF looks normal.
- ✓ Generate the image.

7. How are 21/2 dimension animations are created? (N/D 16, N/D 15)

- ✓ $2_{1/2}$ D usually referring to an animation created in several flat layers to give some of the depth effects of true 3 D.
- ✓ Various techniques that are used in creating 2D abstracts are morphing, twining, onion skinning,
 Anime, and amid rotoscoping.

8. Define Luminance. (A/M 17)

- ✓ Luminance refers to brightness.
- ✓ Luminance is a measure of the light strength that is actually perceived by the human eye.
- ✓ It describes the amount of light that passes through, is emitted or reflected from a particular area, and falls within a given solid angle.
- ✓ Luminance measures just the portion that is perceived.

9. Define multimedia.

- ✓ 'Multi' means 'many' and 'media' means 'material through which something can be transmitted or send'.
- ✓ Information being transferred by more than one medium is called as multimedia.

- ✓ It is the combination of text, image, audio, video, animation, graphic & hardware, that can be delivered electronically / digitally which can be accessed interactively.
- ✓ It is of two types: Linear & Non Linear.

10. Describe the applications of multimedia.

- ✓ <u>Multimedia in Education</u>: It is commonly used to prepare study material for the students and also provide them proper understanding of different subjects.
- ✓ <u>Multimedia in Entertainment</u>:
 - a) <u>Movies</u>: Multimedia used in movies gives a special audio and video effect.

b) <u>Games:</u> Multimedia used in games by using computer graphics, animation, videos has changed the gaming experience.

✓ <u>Multimedia in Business</u>:

a) <u>Videoconferencing</u>: This system enables to communicate using audio and video between two different locations through their computers.

b) <u>Marketing and advertisement</u>: Different advertisement and marketing ideas about any product on television and internet is possible with multimedia.

11. Write the difference between multimedia and hypermedia.

S.No	Multimedia	Hypermedia
	Multimedia is the presentation of	Hypermedia is the use of advanced form of
	media as text, images, graphics, video &	hypertext like interconnected systems to
1.	audio by the use of computers or the	store and present text, graphics & other
	information content processing	media types where the content is linked to
	devices.	each other by hyperlinks.
	Multimedia can be in linear or non-	Hypermedia is an application of
2.	linear content format, but the	multimedia, hence a subset of multimedia.
Ζ.	hypermedia is only in non-linear	
	content format.	

12. Define Nyquist Sampling theorem.

✓ Nyquist sampling theorem states that in order to obtain an accurate representation of a time varying analog signal, its amplitude must be sample at a minimum rate that is equal to or greater than twice the highest sinusoidal frequency component that is present in the signal.

13.Define Aspect ratio.

✓ Both the number of pixels per scanned line & the number of line per frame vary the actual numbers used being determined by the aspect ratio of the display screen. This is the ratio of the screen with to the screen height.

<u> PART – B</u>

1. Discuss the skill set needed to develop a multimedia project. Also describe how this is different from the other skill sets? (N/D 16, N/D 15)

Key points:

- Multimedia definition: (1 Mark)
 - ✓ Information being transferred by more than one medium is called as multimedia.
- Multimedia skill set: (12 Marks)



- ✓ Information Designer
 Who structure content, determine user pathways & feedback and select presentation media.
- ✓ Multimedia Writer Writing proposals & test screens.
- \checkmark Video Specialist Delivery of video files on CD, DVD or the web.
- ✓ Audio Specialist Scheduling recording sessions.
- ✓ Multimedia Programmer Software Engineer.
- ✓ Multimedia Producer Put together a coordinate set of pages for the web.

2. Discuss on the text representation techniques. (A/M 16)

Key points:

- Text definition: (2 Marks)
 - ✓ Text includes unformatted text, comprising strings of characters from a limited character set and formatted text, comprising strings for the structuring, access & presentation of electronic documents.
- Representation of texts (2 Marks)
 - ✓ Unformatted text

- ✓ Formatted text
- ✓ Hyper text

•

Explanation of Unformatted text (3 Marks)

- ✓ Also known as plain text.
- ✓ Enables pages to be created which comprise strings of fixed sized characters from a limited character set.
- ✓ Explanation of Control characters:i) Format control character

ii) Information separator

iii) Transmission control character

✓ Refer Pg. No. 89 in Text book 1 (19th edition).

• Explanation of Formatted text (3 Marks)

- ✓ Also known as rich text.
- Enables documents to be created that consist of characters of different styles & variable size & shape, each of which can be plain, bold or italic.
- ✓ Refer Pg. No. 91 in Text book 1 (19th edition).

• Explanation of Hyper text (3 Marks)

- ✓ It is a type of formatted text that enables a set of documents referred to as pages.
- ✓ Refer Pg. No. 93 in Text book 1 (19th edition).

3. Compare and contrast MIDI and digital audio. (A/M 16, N/D 16, N/D 15)

Key points:

	MIDI	Digital Audio
✓ Definition	A MIDI (Musical Instrument	A digital audio refers to the
	Digital Interface) file is	reproduction & transmission
	software for representing	of sound stored in a digital
	musical information in a	format.
	digital format.	
✓ Format type	Compressed.	Compressed.
✓ Contain	Do not contain a recording of sound.	Contain a recording of sound.
✓ Storage	No actual sound stored in MIDI file.	Actual sound stored in digital audio file.
✓ Advantages	than 10K.	They reproduce the exact sound files.It reproduces better than CD quality.

DSEC/ECE/QB

- ✓ Disadvantages
- They sound little different
 from the original sounds.
- They take up 10MB or more per minute of sound.
- Even with high-speed internet connections, a simple audio file can take several minutes to download.
- When combined with video, the files can cause problems.

4. Describe the capability and limitations of bitmap and vector images. (A/M 15)

Key points:

- Bitmap definition (2 marks)
 - ✓ Bitmap is derived from the word 'bit' which means the simplest element in which only two digits are used and 'map' which is a two-dimensional matrix of these bits.
 - ✓ A Bitmap is a data matrix describing the individual dots of an image that are the smallest elements (pixels) of resolution on a computer screen or a printer.
- Bitmap capability (5 Marks)
 - Bitmaps are an image format suited for creation of: Photo realistic images, Complex drawings, Images that require fine detail.
 - ✓ Bitmapped images are known as paint graphics and it can have varying bit and color depths.
 - More bits provide more color depth, hence more photo realism but requires more memory and processing power.
 - ✓ Monochrome just requires one bit per pixel, representing black or white.

8 bits per pixel allows	16 bits	per p	pixel	24 bits per pixel allows	32 bits per pixel allows
256 distinct colors.	represents	32K dist	tinct	millions of colors.	trillions of colors.
	colors.				

✓ Bitmaps are best for photo – realistic images or complex drawings requiring fine detail.

- ✓ Bitmaps can be inserted by using clip art galleries, using bitmap software, capturing and editing images, scanning images.
- Limitations of Bitmap (1 Mark)
 - ✓ Bitmaps are not easily scalable and resizable.
 - ✓ Bitmaps use more memory space and have a larger file size.
 - ✓ It can be converted to vector images using auto tracing.
- Vector Drawn image (5 Marks)

- Vector Drawn images are created from geometric objects such as lines, rectangles, ovals, polygons using mathematical formula.
- ✓ A vector is a line that is described by the location of its end points.
- ✓ Vector drawing makes use of Cartesian co-ordinates.
- ✓ Cartesian co-ordinates are numbers that describe a point in two or three-dimensional space as the intersection of X, Y and Z axis.
- ✓ Vector images use less memory space and have a smaller file size (. svg) as compared to bitmaps.
- ✓ For the web, pages that use vector graphics in plug-ins download faster and when used for animation, draw faster than bitmaps.
- ✓ It cannot be used for photorealistic images.
- ✓ It requires a plug-in for web-based display.
- 5. Explain the technique of computer animation and compare it with the traditional cel animation. (A/M 15) / Explain any two animation techniques with an example. (A/M 16)
- Animation definition (1 Mark)
- Types of Animation (1 Mark)
 - ✓ Traditional Animation. (2D, Cel, Hand Drawn)
 - ✓ 2D Animation. (Vector-Based)
 - ✓ 3D Animation. (CGI, Computer Animation)
 - ✓ Motion Graphics. (Typography, Animated Logos)
 - ✓ Stop Motion. (Claymation, Cut-Outs)

• Techniques of animation (1 Mark)

- ✓ Drawn animation.
- ✓ Model animation or stop motion animation.
- ✓ Computer animation or computer generated imagery (CGI)
- Techniques description (8 Marks)
- Computer animation Vs. Traditional cel animation (2 Marks)
- 6. With the aid of a diagram. Explain the term interlaced scanning and progressive scanning in detail. (A/M 16)

Interlaced scan: Traditional TV systems (such as NTSC, the standard TV system in the United States) use an *interlaced* scan, where half the picture appears on the screen at a time. The other half of the picture follows an instant later (1/60th of a second, to be precise). The interlaced system relies on the fact that your eyes can't detect this procedure in action — at least not explicitly.

Progressive scan: In a progressive-scan system, the entire picture is painted at once, which greatly reduces the flickering that people notice when watching TV. Progressive scan is available throughout a range of TV types.

1080_p vs 1080_ĭ

7. Describe the various output devices available for personal computers and explain how they may be used in multimedia production and delivery? (N/D 15, N/D 16)

• An output device is any piece of computer hardware equipment used to communicate the results of data processing carried out by an information processing system (such as a computer) to the outside world.

In computing, input/output, or I/O, refers to the communication between an information processing system (such as a computer), and the outside world. Inputs are the signals or data sent to the system, and outputs are the signals or data sent by the system to the outside.<u>Output Devices</u>

Examples of output devices:

- 1. Speakers
- 2. Headphones
- 3. Screen (Monitor)
- 4. Printer

Output Devices

We need to head to the computer store one more time. We've picked out your system unit and input devices. Now we've really got to figure out what's important for your output devices, or how we are going to see and hear the data and information created and stored in your computer.

Monitors

Monitors are created with LCD (**liquid crystal display**) or LED (**light-emitting diode**). LCDs have layers of glass, polarized film and liquid crystals. You get electrical impulses sent through, and this causes the color to be shown and image to be displayed. LED monitors take the LCD one step further. They put a diode on the back that forces light through the layers for a sharper picture and better colors. It is said that LED monitors will last longer than LCD monitors.

Printers

The next difficult decision to make will be the **printer** that will work best for you. Printers are used to create a tangible product to look at away from a monitor. For consumer use there are two kinds to choose from: the inkjet and the laser printer.

The **inkjet** printer uses a liquid ink that's sprayed through a print head onto a piece of paper. How? Simply put, the printer interprets the signal from the computer and converts it to instructions that go through the print head. Inkjet printers are typically inexpensive to purchase, although the replacement ink can be costly and add up.

Laser printers use heat technology and specialized powder called toner or another medium (I've seen it with wax - it looked like crayons) that's heat-sealed onto a piece of paper. Laser printers are somewhat expensive, though they've come down in cost as the technology has increased.

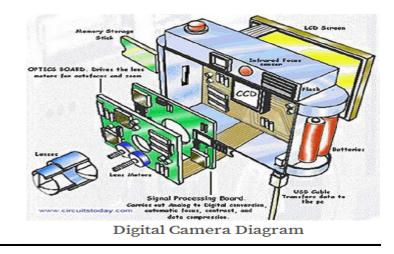
Speakers

Anytime you want to listen to something or record something, your speakers are essential in completing these processes. They work as both input and output devices, translating the element of sound and recording it to use later on. The most common method for recording and saving sound is through .wav files; this standard format is recognized by virtually all computing devices. You can use speakers for listening and recording music, watching movies, playing games or speaking with people online through a telephonelike service.

8. Explain the working principles of digital camera and scanner with neat diagram. (A/M 17)

- 256×256 This is the basic resolution a camera has. The images taken in such a resolution will look blurred and grainy. They are the cheapest and also unacceptable.
- 640×480 This is a little more high resolution camera than 256×256 type. Though a clearer image than the former can be obtained, they are frequently considered to be low end. These type of cameras are suitable for posting pics and images in websites.
- 1216×912 This resolution is normally used in studios for printing pictures. A total of 1,109,000 pixels are available.
- 1600×1200 This is the high resolution type. The pictures are in their high end and can be used to make a 4×5 with the same quality as that you would get from a photo lab.
- 2240×1680 This is commonly referred to as a 4 megapixel cameras. With this resolution you can easily take a photo print up to 16×20 inches.
- 4064×2704 This is commonly referred to as a 11.1 megapixel camera. 11.1 megapixels takes

pictures at this resolution. With this resolution you can easily take a photo print up to 13.5×9 inch prints with no loss of picture quality.



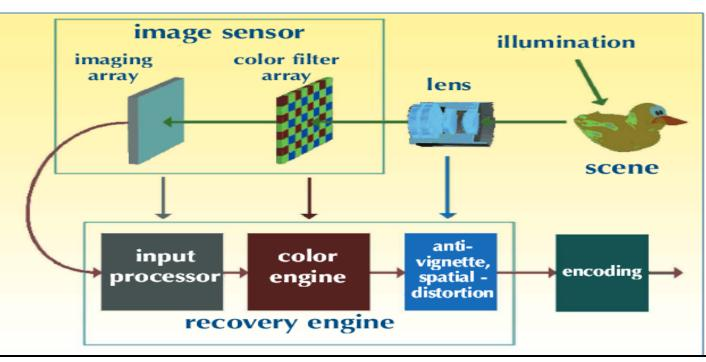
Parameters of a Digital Camera

Aperture – Aperture refers to the diameter of the opening in the camera.

Shutter Speed – Shutter speed refers to the rate and amount of light that passes through the aperture.

Focal Length – The focal length is a factor that is designed by the manufacturer.

Lens – There are mainly four types of lenses used for a digital camera.



UNIT II AUDIO AND VIDEO COMPRESSION

PART – A

1. Define frequency masking APR/MAY2017

Auditory masking occurs when the perception of one sound is affected by the presence of another sound. Auditory masking in the frequency domain is known as simultaneous masking, frequency masking or spectral masking.

2. What is the principle of adaptive predictive coding APR/MAY2017, APR/MAY2015

By varying the number of bits used for difference signals based on its amplitude (i.e) using few bits to encode small difference values can save bandwidth and also improve quality. This is the principle of Adaptive Differential Pulse Code Modulation(ADPCM).

3. What is the basic principle of ADPCM? NOV/DEC2015

By varying the number of bits used for difference signals based on its amplitude (i.e) using few bits to encode small difference values can save bandwidth and also improve quality. This is the principle of Adaptive Differential Pulse Code Modulation(ADPCM).

4. What are the profiles in MPEG-2 video standard? NOV/DEC2015

MPEG-2 defines 7 profiles at different applications

- 1. Simple
- 2. Main

- 3. SNR scalable
- 4. Spatially scalable
- 5. High
- 6. 4:2:2
- 7. Multi-view

5. What are the different delays suffered by CELP coders NOV/DEC2016, APR/MAY2015

There are two delays through which a CELP-Code Excited Linear Prediction coing suffers, they are,

Processing Delay: This delay occurs when each block of digitized samples are analyzed by the encoder & the speech being reconstructed at the decoder.

Algorithmic delay:The time required to accumulate the block of samples is known as Algorithmic Delay.

6. What is the advantage of adaptive predictive coding NOV/DEC201

(i) APC has a reduced bandwidth upto 8 kbps.

(ii) The quality of the data is maintained, even after compression.

7. What is meant by delta modulation APR/MAY2017

Delta modulation is the one-bit version of differential pulse code modulation 8. What are the profiles in MPEG-2 video standards APR/MAY2017

MPEG-2 defines 7 profiles at different applications

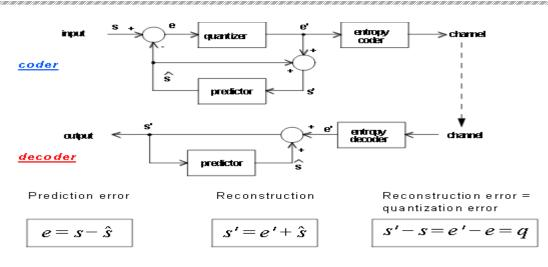
- Simple
- Main
- SNR scalable
- Spatially scalable
- High
- 4:2:2
- Multi-view
- 9. What are the benefits of Compression?
 - It provides less disk space (i.e) more data in realtime.
 - Faster file transfer.
 - Faster writing and reading.

10. List the major features of H.263 standard.

H.263 supports CIF, QCIF, sub QCIF, 4CIF and 16CIF. For the compressed video, the standard defines maximum bit rate per picture measured in units of 1.024 bits. 16 MARKS

1. Discuss the techniques of DPCM with neat diagram. what are the advantage of ADPCM over DPCM (APR/MAY2015(8)), (APR/MAY2017(16)), (NOV/DEC 2016(8)) Principle of DPCM

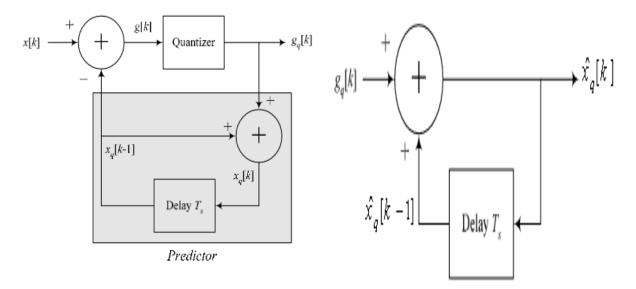
DSEC/ECE/QB



Power spectrum of the DPCM quantization error Power spectral density of the quantization error q measured for intraframe DPCM with a 16 level quantizer

Signal distortions due to intraframe DPCM coding Granular noise: random noise in flat areas of the picture Edge busyness: jittery appearance of edges (for video) Slope overload: blur of high contrast edges, Moire patterns in periodic structures.

DPCM is not practical because of the two problems Eliminating the problem of accumulation of quantization noise Reducing the effect of transmission errors



The general inferences that can be drawn from the above results are:

1. Backward adaptive predictors & quantizer are usually preferred in design as forward adaptive algorithms introduce delay & require more bandwidth which is not acceptable in connections having multiple links.

2. It is better to use backward adaptive predictors of higher order so as to obtain a better estimate of the samples which also results in low MSE values.

3. Adaptive quantizer used in ADPCM should be chosen such that the reconstruction levels used does not lose speech intelligibility. This is necessary as adaptive quantizer contributes significantly to the encoding times required.

2. Write a brief note on MPEG perceptual coders (APR/MAY2015(8)), (NOV/DEC 2015(8)), (NOV/DEC 2016(8))

Perceptual audio coder (PAC) is an <u>algorithm</u>, like <u>MPEG</u>'s <u>MP3</u> standard, used to compress <u>digital audio</u> by removing extraneous information not perceived by most people. It is used by <u>Sirius Satellite Radio</u> for their <u>DARS</u> service.

"Transmission bandwidth increases continuously, but the demand increases even more

need for compression technology

"Applications of audio coding

- audio streaming and transmission over the internet
- mobile music players
- digital broadcasting
- soundtracks of digital video (e.g. digital television and DVD)
- Requirements for audio coding systems

Requirements for audio coding systems

Compression efficiency: sound quality vs. bit-rate

"Absolute achievable quality

-often required: given sufficiently high bit-rate, no audible difference compared to CD-quality original audio

"Complexity

-computational complexity: main factor for general purpose computers

-storage requirements: main factor for dedicated silicon chips

-encoder vs. decoder complexity

•the encoder is usually much more complex than the decoder

•encoding can be done off-line in some applications Requirements (cont.) "Algorithmic delay

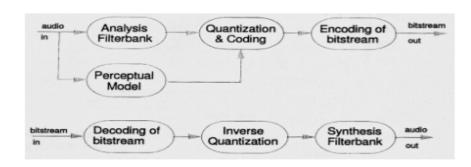
- depending on the application, the delay is or is not an important criterion
- very important in two way communication (~ 20 ms OK)
- not important in storage applications
- somewhat important in digital TV/radio broadcasting (~ 100 ms)

"Editability

- a certain point in audio signal can be accessed from the coded bitstream

requires that the decoding can start at (almost) any point of the bitstream
 "Error resilience

- susceptibility to single or burst errors in the transmission channel
- usually combined with error correction codes, but that costs bits



"Filter bank

- used to decompose an input signal into subbands or spectral components (time-frequency domain)
- "Perceptual model (aka psychoacoustic model)
 - usually analyzes the input signal instead of the filterbank outputs (timedomain input provides better time and frequency resolution)

computes signal-dependent masked threshold based on psychoacoustics
 "Quantization and coding

- spectral components are quantized and encoded
- goal is to keep quantization noise below the masked threshold
- **"Frame packing**
 - bitstream formatter assembles the bitstream, which typically consists of the coded data and some side information
 - Perceptual models: masked threshold
 - Perceptual models: tonality estimation
 - Perceptual models: MPEG-1 Layer 2
- 3. Describe the principle of MPEG 4 with diagrams of encoder and decoder (APR/MAY2015(8)),(NOV/DEC 2015(8)), (NOV/DEC 2016(10))

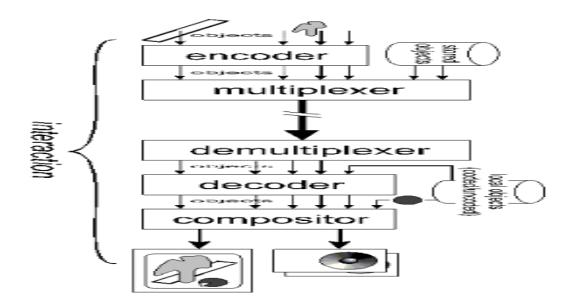
MPEG-4 absorbs many of the features of <u>MPEG-1</u> and <u>MPEG-2</u> and other related standards, adding new features such as (extended) <u>VRML</u> support for 3D rendering, object-oriented composite files (including audio, video and VRML objects), support for externally specified <u>Digital Rights Management</u> and various types of interactivity.

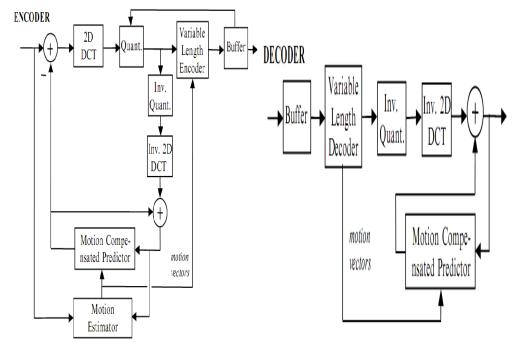
MPEG-4 provides a series of technologies for developers, for various serviceproviders and for end users:

- MPEG-4 enables different software and hardware developers to create multimedia objects possessing better abilities of adaptability and flexibility to improve the quality of such services and technologies as digital television, animation graphics, the World Wide Web and their extensions.
- Data network providers can use MPEG-4 for data transparency. With the help of standard procedures, MPEG-4 data can be interpreted and transformed into other signal types compatible with any available network.
- The MPEG-4 format provides end users with a wide range of interaction with various animated objects.
- Standardized Digital Rights Management signaling, otherwise known in the MPEG community as Intellectual Property Management and Protection (IPMP).

The MPEG-4 format can perform various functions, among which might be the following:

- Multiplexes and synchronizes data, associated with media objects, in such a way that they can be efficiently transported further via network channels.
- Interaction with the audio-visual scene, which is formed on the side of the receiver.





4. Give a brief note on H.263 video compression standard (APR/MAY2015(8)), (NOV/DEC 2016(6))

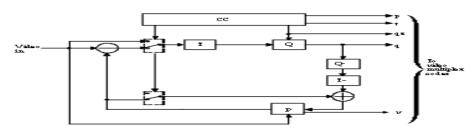
H.263 that was adopted by ITU-T, we would like to tell the reader s why we do not talk about any standard called H.262, which should have been logically there in between the H.261 and H.263.

The other requirements of H.263 standardization were:

- Use of available technology
- Interoperability between the other standards, like H.261

- Flexibility for future extensions
- Quality of service parameters, such as resolution, delay, frame-rate etc.
- Subjective quality measurements.

H.263 block diagram



- H.263 sampling blocks
 - 4:2:0 sampling
 - -luminance Y to chrominance CB, CR
 - •Block:
 - -8 x 8 pixels
 - •Macro block (MB):
 - -4 Y + CB + CR blocks
 - •Group of blocks (GOB):
 - -One or more rows of MBs
 - -In GOB header: resynchronization

The H.263 standard supports five pictures formats ---

- Sub-QCIF 128 x 96 pixels (Y), 64 x 48 pixels (U,V)
- QCIF 176 x 144 pixels (Y), 88 x 72 pixels (U,V)
- CIF 352 x 288 pixels (Y), 176 x 144 pixel (U,V)
- 4CIF 704 x 576 pixels (Y), 352 x 288 pixel (U,V)
- 16 CIF 1408 x 1152 pixels (Y), 704 x 576 pixel (U,V)

Two (six) frame types:

- -I-frames: intra
- -P-frames: predictive (inter)
- -B-frames (optional): bidirectionalpredicted
- -PB-frames (optional): decoded B and P frame as one unit
- -EI-frames (optional): enhanced I-frame
- -EP-frames (optional): enhanced P-frame
- 5. Elaborate on various video compression standards with emphasis on their supporting features(any two standards).give required diagrams (APR/MAY2017(16))

Standa rd	Application	Bit Rate
JPEG	Still image compression	Variable
H.261	Video conferencing over ISDN	P x 64 kb/s
MPEG-1	Video on digital storage media (CD-ROM)	1.5Mb/s
MPEG-2	Digital Television	2-20 Mb/s
H.263	Video telephony over PSTN	33.6-? kb/s
MPEG-4	Object-based coding, synthetic content, interactivity	Variable
JPEG-2000	Improved still image compression	Variable
H.264/ MPEG-4 AVC	Improved video compression	10's to 100's kb/s

H.264, also known as MPEG-4 AVC (Advanced Video Coding) or MPEG4 part 10, improves video compression when compared to MPEG-4 and MPEG-2 by using advanced algorithms, simplified integer transforms, and in-loop deblocking filter. MPEG-4

MPEG-4 is one of the most widely used codecs for video security. It offers improved quality relative to MPEG-2. This codec is designed to operate within a wide range of bit rates and resolutions, so it is well suited for the video surveillance industry.

MPEG-2

MPEG-2 was approved as a standard in 1994 and was designed for high frame and bit rates. MPEG-2 extends the earlier MPEG-1 compression standard to produce high quality video at the expense of a lower compression ratio and at a higher bit-rate. The frame rate is locked at 25 (PAL)/30 (NTSC) fps, as is the case for MPEG-1.

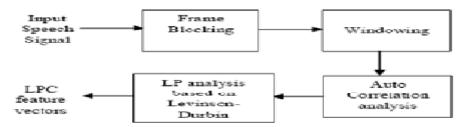
JPEG

JPEG is a format specified in the JPEG still picture coding standard in which each video frame is separately compressed as a JPEG image. JPEG is a very well-known standard and is widely used in video surveillance applications and still image cameras. The first generation of DVRs all used JPEG, but this is no longer the case. JPEG 2000

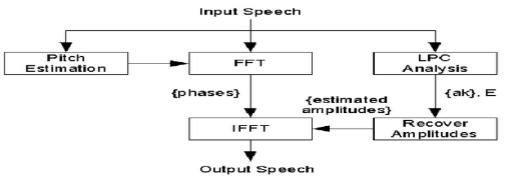
JPEG 2000 is a wavelet-based image compression standard created by the Joint Photographic Experts Group committee that provides better compression for still image coding by filtering, sub-sampling, and "smoothing" video data to remove unnecessary details. JPEG 2000 is very scalable and brings many new tools that improve compression, but requires significantly more processing power then JPEG to encode an image.

6. In detail, explain the concept of linear and adaptive predictive coding standards with necessary figures (APR/MAY2017(16))

Linear predictive coding (LPC) is a tool used mostly in <u>audio signal processing</u> and <u>speech processing</u> for representing the <u>spectral envelope</u> of a <u>digital signal</u> of <u>speech</u> in <u>compressed</u> form, using the information of a <u>linear predictive model</u>.^[11] It is one of the most powerful speech analysis techniques, and one of the most useful methods for encoding good quality speech at a low bit rate and provides extremely accurate estimates of speech parameters.



Liner Prediction is a well-known technique used in spectral analysis [4]. LPC (Linear Predictive coding) analyzes the speech signal by estimating the formants, removing speech signal, and estimating the intensity and frequency of the remaining buzz. The process is called inverse filtering, and the remaining signal is called the residue. In LPC system, each expressed as a linear combination of the previous samples. This equation is called a linear called as linear predictive coding. The coefficients of the difference equation characterize the formants. Speech signal recorded using PRAAT and sampled at 16 KHz, is processed features in MATLAB



LPC Applications Standard telephone system Text-to-Speech synthesis Voice mail systems, telephone answering machines multimedia applications.

Adaptive predictive coding (APC) is a <u>narrowband analog-to-digital conversion</u> that uses a one-level or multilevel sampling <u>system</u> in which the value of the <u>signal</u> at each sampling instant is predicted according to a linear function of the past values of the <u>quantized</u> signals.\

Adaptive predictive coding (APC) is a <u>narrowband analog-to-digital conversion</u> that uses a one-level or multilevel sampling <u>system</u> in which the value of the <u>signal</u> at each sampling instant is predicted according to a linear function of the past values of the <u>quantized</u> signals.

APC is related to <u>linear predictive coding</u> (LPC) in that both use adaptive predictors. However, APC uses fewer prediction coefficients, thus requiring a higher <u>sampling rate</u> than LPC

Adaptive prediction can be done in two different ways: Forward adaptive prediction

Based on the input of a DPCM system

More sensitive to variation of local statistics

Side information: prediction coefficients

Backward adaptive prediction

Based on the output of the DPCM

Less sensitive to variation of local statistics

No side inforamtion

In either case, the data (either input or output) has to be buffered. Autocorrelation coefficients are analyzed, based on which the prediction parameters are determined

7. With the aid of an example explain how DCT blocks are derived from macro blocks in an I frame (NOV/DEC 2015(8))

A macroblock is also classified as field coded or frame coded depending on how the four blocks are extracted from it. See Field DCT Coding and Frame DCT Coding.

Field DCT Coding and Frame DCT Coding

Field DCT coding and frame DCT coding differ according to the contents of the blocks that make up a macroblock.

In a frame coded macroblock, the four blocks each come from the same frame of video.

In a field coded macroblock, there are two possibilities: *either* all four blocks come from a given field of video, *or* two blocks come from one field and two from another field.

Progressive sequences: FRAME DCT ONLY

For progressive sequences, *all* pictures are frame pictures with frame DCT coded macroblocks only.

Interlaced sequences: FRAME or FIELD DCT

Field DCT coding can be applied only to interlaced sequences.

For interlaced sequences, the encoder may decide on a frame by frame basis to use a frame picture or two field pictures.

In the case of a field picture, all the blocks in every macroblock come from one field, that is, there are only field coded macroblocks and no frame coded macroblocks.

In the case of an (interlaced) frame picture, the decision to use frame or field DCT coding is made on a macroblock-by-macroblock basis.

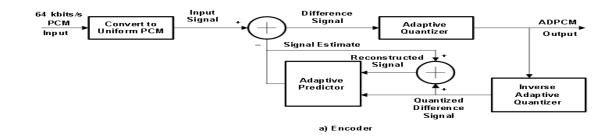
- If the interlaced macroblock from an interlaced frame picture is frame DCT coded, each of its four blocks has pixels from both fields.
- If the interlaced macroblock from an interlaced frame picture is field coded, each block consists of pixels from only one of the two fields. Each 16x16 macroblock is split into fields 16 pixels wide x 8 pixels high by taking alternating lines of pixels, then each field is split into left and right parts, making two 8x8 blocks from one field and two from the other field.

An I-frame (Intra-coded picture), a complete image, like a <u>JPG</u> or <u>BMP</u> image file. P and B frames hold only part of the image information (the part that changes between frames), so they need less space in the output file than an I-frame.

8. Discuss the methodology of achieving higher levels of compression making the predictor coefficients associated with the ADPCM adaptive (NOV/DEC 2015(8))

ADPCM Encoder

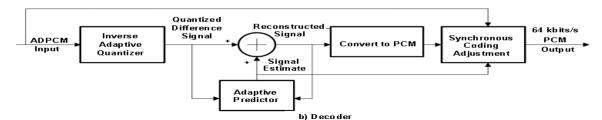
Subsequent to the conversion of the A-law or m-law, PCM input signal to uniform PCM, a difference signal is obtained by subtracting an estimate of the input signal from the input signal itself. An adaptive 31-, 15-, 7-, or 4-level quantizer is used to assign five, four, three, or two binary digits, respectively, to the value of the difference signal for transmission to the decoder. A inverse quantizer produces a quantized difference signal from these same five, four, three or tw binary digits, respectively. The signal estimate is added to this quantized difference signal to produce the reconstructed version of the input signal. Both the reconstructed signal and thequantized difference signal are operated upon by an adaptive predictor, which produces the estimate of the input signal, thereby completing the feedback loop.



ADPCM Decoder

The decoder includes a structure identical to the feedback portion of the encoder, together with a uniform PCM to A-law or m-law conversion and a synchronous coding adjustment.

The synchronous coding adjustment prevents cumulative distortion occurring on synchronous tandem coding (ADPCM, PCM, ADPCM, etc., digital connections) under certain conditions the synchronous coding adjustment is achieved by adjusting the PCM output codes in a manner which attempts to eliminate quantizing distortion in the next ADPCM encoding stage.



9. Explain the different types of frames in video compression principles (APR/MAY2017(16))

Three frame types:

- I-Picture (Intra-frame picture)
- P-Picture (Inter-frame predicted picture)
- •B-Picture(Bi-directional predicted-interpolated pictures)

I-frames

Are encoded without reference to any other frames. Each frame is treated as a separate (digitized) picture and the Y, Cb and Cr matrices are encoded independently using the JPEG encoded independently using the JPEG algorithm

P-frames

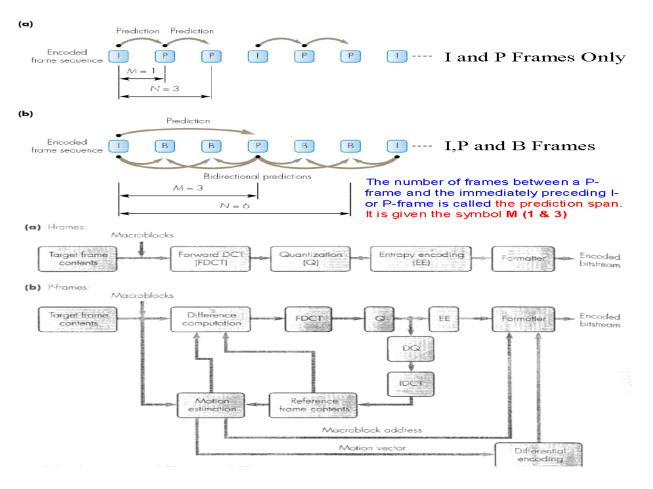
The encoding of a P-frame is relative to the contents of either a preceding I-frame or a contents of either a preceding I frame or a preceding P-frame.

P-frames are encoded using a combination P frames are encoded using a combination of motion estimation and motion compensation

B-frames

Their contents are predicted using search regions in both past and future frames

Allowing for occasional moving objects, this also provides better motion estimation this also provides better motion estimation



UNIT III TEXT AND IMAGE COMPRESSION

<u>PART – A</u>

- Define entropy encoding APR/MAY2017
 Entropy coding is a type of lossless coding to compress digital data by representing frequently occuring patterns with many bits.
- 2. Define differential encoding APR/MAY2017

Differential encoding is used in applications where the amplitude of a value or signal covers a large range but the difference in amplitude between successive values or signals is relatively small.

Techniques that transmit information by encoding differences are called differential encoding. Differential encoding schemes are very popular for speech coding.

- 3. Give one application each suitable for lossy& lossless compression? NOV/DEC2015 Compression of satellite images is an example for lossless compression whereas compression of general images(move stills) is good example for lossy compression.
- 4. Derive the binary form of the following run length encoded AC coefficients (0,6) (0,7)(3,3) (0,-1) (0,0) NOV/DEC2015

AC coefficients	Skip	SSS,	/Value
0.6	0	3	110
0,7	0	3	111
3.3	3	2	11
01	0	1	0
0.0	0	0	

5. Define the term 'run length coding' NOV/DEC2016

Run Length Encoding(RLE) is very simple form of data compression in which consecutive sequences of the same data value are stored or transmitted as a single data value and count.

6. Bring out the difference between loseless and lossy compression NOV/DEC2016

S.No	Lossless compression	Lossy compression	
1.	In lossless compression,original data is exactly restored after decompression.		
2.	Mainly used for text data compression & decompression	Mainly used for image data compression & decompression	
3.	Compression ratio is less.	Compression ratio is high.	
4.	Ex: Run length coding, Huffman coding, Arithmetic coding.	Ex: Wavelet transform, Discrete cosine transform.	

7. Give the principle of differential encoding APR/MAY2017, APR/MAY2015

Differential encoding is used in applications where the amplitude of a value or signal covers a large range but the difference in amplitude between successive values or signals is relatively small.

Techniques that transmit information by encoding differences are called differential encoding. Differential encoding schemes are very popular for speech coding. 8. Define the term compression ratio?

If the total number of bits required to represent the data before compression is B_0 and the total number of bits required to represent the data after compression B_1 , then compression ratio is given by,

Compression Ratio(CR) = $\frac{B}{B}$

9. Differentiate static and dynamic coding with respect to text compression.

S.No	No Static coding			ling		Dynamic coding
1.	In	static	coding,	the	shortest	In dynamic coding, codewords used can

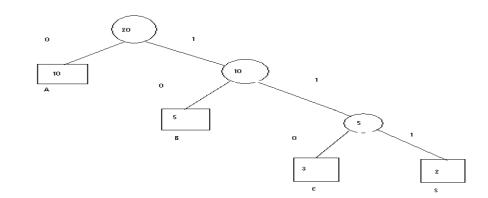
	codewords are used for representing most frequently occurring characters.	change as when transfer takes place.
2.	applications in which the text to	In dynamic coding, the receiver is able to compute the same set of codewords that is being used at each point during the transfer.

10.When does a codeword said to have prefix property? APR/MAY2017, APR/MAY2015 A code is said to have the prefix property if no codeword is a prefix of any other codeword.

<u> PART – B</u>

1. Find Huffman codeword of the given text "AAAAAAAAABBBBBBCCCSS" BY USING STATIC Huffman tree. Calculate Entropy and derive the average number of bits per character for codeword? APR/MAY2017 (16)

Symbol	occurrence	probability	codeword
Α	10	10/20	0
В	5	5/20	10
С	3	3/20	110
S	2	2/20	111
SUM	20	2	



AVERAGE SEARCH LENGTH

Avg L = Σ Li * P (i) =10/20*1+5/20*2+3/20*3+2/20*3=10+10+9+6/20=35/20=1.75

Space required to store the original message=20*8=160 bits Space required to store the decoded message=35 bits

2. Explain Lempel Ziv Welsh Compression APR/MAY2017 (16), APR/MAY 2015(6) The LZW algorithm is a very common compression technique. This algorithm is typically used in GIF and optionally in PDF and TIFF. Unix's 'compress' command, among other uses. It is lossless, meaning no data is lost when compressing.

Page 23

LZW compression works by reading a sequence of symbols, grouping the symbols into strings, and converting the strings into codes. Because the codes take up less space than the strings they replace, we get compression. Characteristic features of LZW includes,

LZW ENCODING

- * **PSEUDOCODE**
- Initialize table with single character strings 1
- **P** = first input character 2
- 3 WHILE not end of input stream
- 4 **C** = next input character
- 5 IF P + C is in the string table
- P = P + C6
- 7 ELSE

9

8 output the code for P

add P + C to the string table

- 10 $\mathbf{P} = \mathbf{C}$
- **END WHILE** 11
- 12 output code for P

Compression using LZW

Example 1: Use the LZW algorithm to compress the string: BABAABAAA The steps involved are systematically shown in the diagram below.

Example 1: LZW Compression Step 1

Example 1: LZW Compression Step 2

P=A

C=A

TABLE

string

BA

AB

BAA

ABA

AA

BABAABAAA,

Example 1: LZW Compression Step 3

D- 4

ENCODER	OUTPUT	STRING	TABLE	
output code	representing	codeword	string	
66	В	256	BA	
		-		

BABAABA		P=B $C=_{empty}$		
ENCODER	OUTPUT	STRING	TABLE	
output code	representing	codeword	string	
66	В	256	BA	
65	A	257	AB	

BABAABAAA		P=A C= _{empty}	
ENCODER	OUTPUT	STRING	TABLE
output code	representing	codeword	string
66	В	256	BA
65	Α	257	AB
256	BA	258	BAA

Example 1: LZW Compression Step 4

BABAABAAA		C=empty	
ENCODER OUTPUT		STRING TABLE	
output code	representing	codeword	string
66	В	256	BA
65	A	257	AB
256	BA	258	BAA
257	AB	259	ABA

Example 1: LZW Compression Step 5

codeword

256

257

258

259

260

OUTPUT STRING

Example 1: LZW Compression Step 6

P=AA

1			C=empty
ENCODER	OUTPUT	STRING	TABLE
output code	representing	codeword	string
66	В	256	BA
65	A	257	AB
256	BA	258	BAA
257	AB	259	ABA
65	A	260	AA
260	AA		

LZW Decompression Algorithm

- * **PSEUDOCODE**
- **1** Initialize table with single character strings

BABAABAAA

output code representing

B

A

BA

AB

A

ENCODER

66

65

256

257

65

- 2 OLD = first input code
- **3** output translation of OLD
- WHILE not end of input stream 4
- 5 **NEW = next input code**
- 6 IF NEW is not in the string table

- 7 S = translation of OLD
- S = S + C
- 9 ELSE
- 10 S = translation of NEW
- 11 output S
- 12 C = first character of S
- 13 OLD + C to the string table
- **14 OLD = NEW**
- **15 END WHILE**
- 3. (i) describe the operation of JPEG encoder and Decoder with neat diagrams(10) APR/MAY2015 (10)

JPEG is an image compression standard that was developed by the "Joint Photographic Experts Group". JPEG was formally accepted as an international standard in 1992.

JPEG is a lossy image compression method. It employs a transform coding method using the DCT (*Discrete Cosine Transform*).

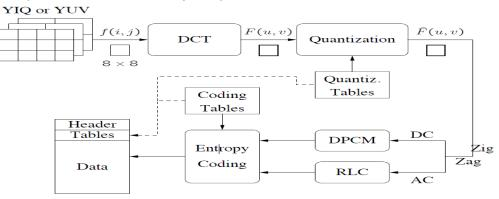


Fig. 9.1: Block diagram for JPEG encoder.

Main Steps in JPEG Image Compression

- Transform RGB to YIQ or YUV and subsample color.
- DCT on image blocks.
- Quantization.
- Zig-zag ordering and run-length encoding.
- Entropy coding.

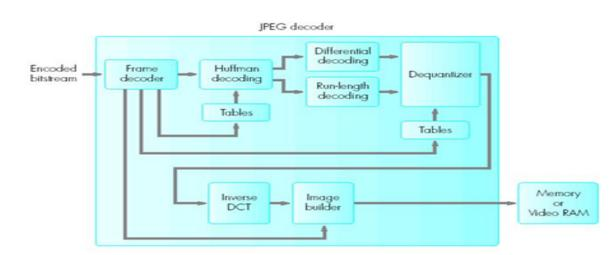
Run-length Coding (RLC) on AC coefficients

Entropy Coding

• The DC and AC coefficients finally undergo an entropy coding step to gain a possible further compression.

• Use DC as an example: each DPCM coded DC coefficient is represented by (SIZE, AMPLITUDE), where SIZE indicates how many bits are needed for representing the coefficient, and AMPLITUDE contains the actual bits.

DSEC/ECE/QB



ii) Give a brief note on GIF and TIFF formats APR/MAY2015 (6)

GIF(F) : stands for "Graphics Interchange Format."

A small, limited-color raster file. It is used for on-screen viewing only, when a very small file with just a few solid colors is needed. A bit-mapped file format used for graphics as opposed to photographic images. GIF supports 8-bit color (maximum of 256 colors, compared to Jpegs 16 million colors.) It's widely used on the Web because the files compress well. GIFs include a color table that includes the most representative 256 colors used. Not recommended for files with a lot of color shading!

Limited color palette

LZW compression

Transparency

Interlacing

Animation

Specsheet

Resolution

Name: GIF Developer: CompuServe Release date: 1987 Type of data: bitmap Number of colors: 2, 4, 8, 16, 32, 64, 128 or 256 Color spaces: RGB Compression algorithms: LZW Ideal use: internet publishing Extension on PC-platform: .gif Macintosh file type: ? Special features: support for transparency, interlacing, and animation TIFF: stands for "Tagged Image File Format" and is one of the most widely supported file formats for storing bit-mapped images on personal computers (both PCs and Macintosh computers).

How to edit TIFF files

All professional image editing applications on the market are capable of opening TIFF files. My favorite is Adobe Photoshop.

How to convert TIFF files

There are tons of converters that can convert a TIFF file to a JPEG, PNG, EPS, PDF or other file format.

4. A series of message is to be transferred between two computers . the message comprises of the characters A,B,C,D and E. the probabilities of occurrence of the above characters are 0.4,0.19,0.16,0.15,and 0.1 respectively. Use Huffman coding to obtain a codeword for the above characters. Determine the average number of bits per codeword (10)APR/MAY 2015

Symbol	occurrence	probability	codeword
Α	1	0.4/5	0
В	1	0.19/5	10
С	1	0.16/5	110
D	1	0.15/5	1110
Ε	1	0.1/5	1111
SUM	5		

AVERAGE SEARCH LENGTH

Avg L = Σ Li * P (i) =1/5*1+1/5*2+1/5*3+1/5*4+1/5*4=1+2+3+4+4/5=14/5=2.8

Space required to store the original message=5*8=40 bits

Space required to store the decoded message=14 bits

5. (i)Explain the operation of LZ compression algorithm. Assume a dictionary of 16,000 words and an average word length of 5 bits, derive the average compression ratio that is achieved relative to using 7 bit ASCII code word (8) NOV/DEC2015, APR/MAY2017(8)

Solution:

bits

In general , a dictionary with an index of n bits can contain up to 2ⁿ entries. Now Assume a dictionary of 16,000 words

2¹⁴⁼16384and hence an index of 14 bits is required

Using 7 bit ASCII codeword and an average of 5 characters per word requires 35

Hence compression ratio 35/14= 2.5:1

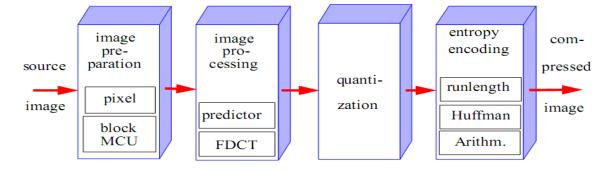
(ii)With help of diagram identify the five main stages associated with the baseline mode of operation JPEG and give a brief description of the role of each stages (8) NOV/DEC2015, APR/MAY2017(8)

JPEG: Joint Photographic Expert Group

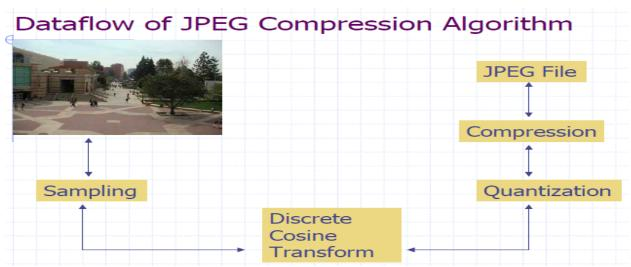
Intermediate Standard\

For digital compression and coding of continuous-tone still images Gray-scale

color



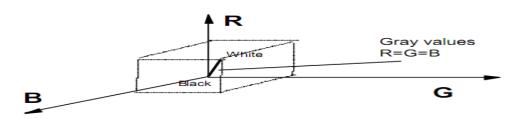
- ✓ Preparation: analog to digital conversion
- ✓ Processing: Transform Data into a domain easier to compress
- \checkmark Quantization: Reduce precision at which the output is stored
- ✓ Entropy encoding: Remove redundant information in the resulting data stream
- 6. (i) with the aid of the diagram explain how individual 8x8 blocks of pixel values are derived by the image and block preparation stage for a monochrome and RGB image NOV/DEC2015(8), APR/MAY2017(8) Why 8x8 Blocks



RGB color system

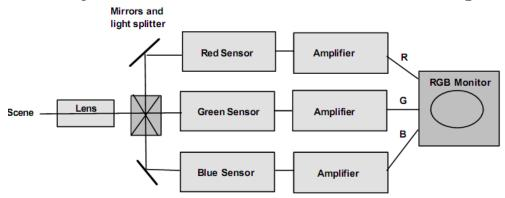
- Three component representation of the color of a pixel
- Represents the intensities of the red, green, and blue components
- 24 bit "True Color"
- Each component represented with 8 bits of precision

• The components each contain roughly the same amount of information

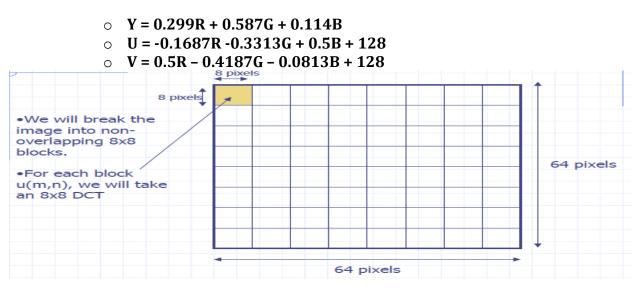


YUV Color Space

- An ideal format for JPEG compression
- The brightness and color information in an image are separated
- Concentrates the most important info into one component, allowing for greater compression
- Y component represents the color intensity of the image (equivalent to a black and white television signal)
- U and V represent the relative redness and blueness of the image

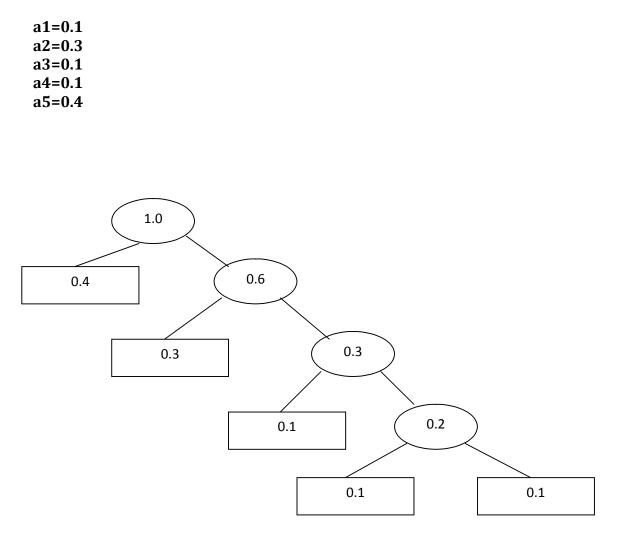


Three-sensor RGB color video camera.



7. Design a Huffman code and find average length for a source that puts letters from an alphabet A={a1,a2,a3,a4,a5} with P(a1)=P(a3)=P(a4)=0.1, P(a2)=0.3 and P(a5)=0.4 NOV/DEC2016(8)

DSEC/ECE/QB



Path length

a1=0.1=4 a2=0.3=2 a3=0.1=4 a4=0.1=3 a5=0.4=1 Optimal path will be

= (4*0.1) + (2*0.3) + (4*0.1) + (3*0.1) + (1*0.4)

=0.4+0.6+0.4+0.3+0.4=2.1

(ii) Describe dynamic Huffman code for the same output source with the above probabilities NOV/DEC2016 (8)

Dynamic Huffman code

This coding scheme presupposes a previous determination of the symbol distribution. The actual algorithm starts with this distribution which is regarded as constant about the entire data. If the symbol distribution changes, then either losses in compression or a completely new construction of the code tree must be accepted (incl. header data required).

In the following an example for a simple code tree is presented together with some principal considerations. Example: "abracadabra" **Symbol Frequency** а 5 2 b 2 r 1 С d 1 According to the outlined coding scheme the symbols "d" and "c" will be coupled together in a first step. The new interior node will get the frequency 2. 1. Step Symbol Frequency Symbol Frequency а 5 а 5 2 b 2 b 2 r r 2 1---->1 2 С d 1 2. Step Symbol Frequency Symbol Frequency a 5 a 5 2 b 2 b r 2 -----> 2 4 2 1 3. Step Symbol Frequency Symbol Frequency 5 a 5 a 2 4 -----> 3 6 b 2 4. Step Symbol Frequency Symbol Frequency 3 6----->4 11 5 а

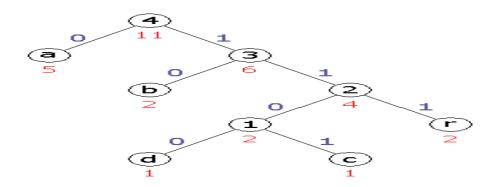
Code Table

If only one single node is remaining within the table, it forms the root of the Huffman tree. The paths from the root node to the leaf nodes define the code word used for the corresponding symbol:

Symbol Frequency Code Word

- a 5 0
- b 2 10
- r 2 111
- c 1 1101
- d 1 1100

Complete Huffman Tree:



UNIT IV VOIP TECHNOLOGY

PART – A

1. What are the challenges involved in VOiP APR/MAY2017,NOV/DEC2015

The major challenges of VOIP are good speech quality, low transmission delay, low jitter and low loss of data during transmission and reception.

2. List the types of CODEC APR/MAY2017

Codec Basics. Codecs are compression technologies and have two components, an encoder to compress the files, and a decoder to decompress. There are codecs for data (PKZIP), still images (JPEG, GIF, PNG), audio (MP3, AAC) and video (Cinepak, MPEG-2, H.264, VP8). There are two kinds of codecs; lossless, and lossy.

3. write the various audio codec methods available NOV/DEC2015

	CODEC	Datarate	Voice quality
1	G. 711	64 kbps	High
2	G.723.1	6,4,5,3 kbps	Low
3	G.726	40,32,24,16 kbps	Medium
4	G.728	16 kbps	Medium
5	G.729	8 kbps	Medium

4. What is ip transport NOV/DEC2016

IP (Internet Protocol) is a outing protocol for passing of data packets.

IP itself makes no guarantee that a given packet will be delivered. IP is known as "best-effort" protocol. Which means information may be delivered when there is no traffic or discarded when the traffic is heavy.

5. Write notes on SS7 NOV/DEC2016

SS7(Signaling System no.7) enables a wide range of services including caller-ID, toll free calling, call screening, number portability. SS7 is the foundation for intelligent network services. SS7 supports VOIP for many new services.

6. What is voice over IP technology APR/MAY2017, APR/MAY2015

VOIP is simply the transport of voice traffic using the internet protocol(IP) VOIP can be matched for its quality, reliability and scalability.

7. Differentiate Lossy and Loseless compression APR/MAY 2017

If the reconstructed data in the received end is same as that of the original data, then it is a lossless compression.

If the reconstructed data in the received end is differs from that of the original data, then it is a lossy compression

8. what are the different factors that determine the QoS of VoIP systems? APR/MAY 2017

QoS is a collective measure of the level of service delivered to a customer. QoS can be characterized by several performance criteria such as availability, throughput, connection setup time. QoS can be measured in terms of bandwidth; packet loss delay and jitter.

9. Why are H.323 protocols designed?

The lack of interoperability between systems from different vendors was a major inconvenience & impeded the early adoption of VOIP. To solve this issue, ITU-T recommended H.323 protocol. H.323 acts as a signaling protocol for VOIP.

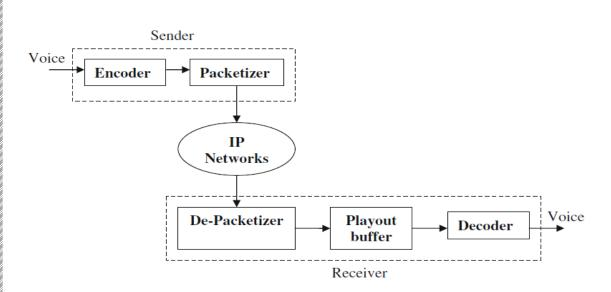
10. List the salient features of VOIP technology?

- Lower Equipment Cost
- Lower operating expense
- Widespread availability of IP
- Potentially lower bandwidth requirements

PART-B

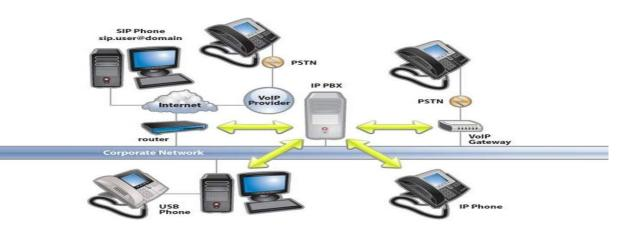
1. Explain the network architecture and protocols supporting the functionality of VOIP networks NOV/DEC2016(16) ,APR/MAY2017(16)

VOIP (Voice over Internet Protocol) is the technology for voice conversations with Internet network or any IP. This means that, it sends the voice signal into digital form in packets rather than send it in digital form or analog circuits using a mobile phone company or conventional PSTN (acronym for Public Switched Telephone Network).



Advantages of hosted VOIP phone systems:

- 1. VoIP Is Easier to Install, Configure, and Maintain
- 2. VoIP Scales Up or Down Easily
- 3. Employees' Numbers Follow Them Wherever They Go
- 4. A Range of Call Features Are Supported
- 5. Even Older Technology Like Fax Is Supported
- 6. Hosted VoIP Saves Businesses Money
- 7. VoIP Integrates With Other Business Systems




2. Discuss in detail about H.323 architectures(16) NOV/DEC2015, APR/MAY 2017(16) H.323 is a recommendation from the ITU Telecommunication Standardization Sector (ITU-T) that defines the protocols to provide audio-visual communication sessions on any packet network. Protocols H.323 is a system specification that describes the use of several ITU-T and IETF protocols. The protocols that comprise the core of almost any H.323 system Codecs H.323 utilizes both ITU-defined codecs and codecs defined outside the ITU. Codecs that are widely implemented by H.323 equipment include:

☑ Audio codecs: G.711, G.729 (including G.729a), G.723.1, G.726, G.722, G.728, Speex, AACLD

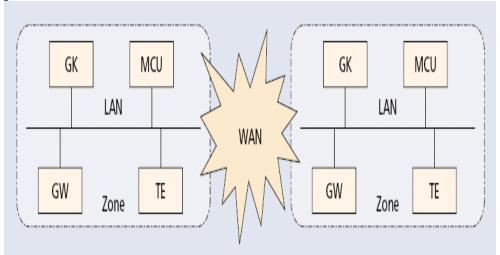
 Text codecs: T.140

2 Video codecs: H.261, H.263, H.264



Architecture

The H.323 system defines several network elements that work together in order to deliver rich multimedia communication capabilities. Those elements are Terminals, Multipoint Control Units (MCUs), Gateways, Gatekeepers, and Border Elements. Collectively, terminals, multipoint control units and gateways are often referred to as endpoints.



H.323: architectural elements

Gatekeeper Gateway Multipoint Control Unit

H.323 Network Signaling

3. Explain in detail the network architecture and protocol design of SIP (16) NOV/DEC2015 , APR/MAY 2017(16)

SIP

SIP (Session Initiation Protocol) is a protocol to initiate sessions

• It is an application layer protocol used to

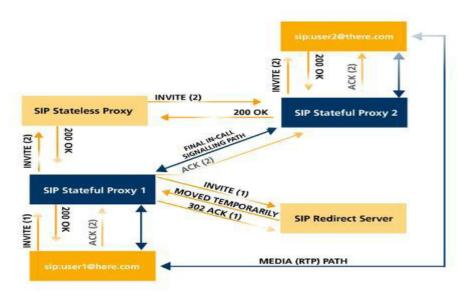
- establish
- modify
- terminate
- It supports name mapping and redirection services transparently

Used by a UA to indicate its current IP address and the URLs for which it would like to receive calls.

- INVITE

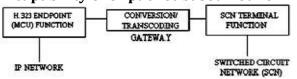
initiate sessions (session description included in the message body

- encoded using SDP)
- ACK
- confirms session establishment
- BYE
- terminates sessions
- CANCEL
- cancels a pending INVITE
- REGISTER
- binds a permanent address to a current location
- OPTIONS
- capability inquiry
- Other extensions have been standardized
- e.g. INFO, UPDATE, MESSAGE, PRACK, REFER, etc.



4. Write a brief note on the challenges arise applications of VOIP APR/MAY 2015(8), NOV/DEC2016(8)

H.323 is gateway-gatekeeper based VOIP application which defines protocol, procedure and different network component to support a good multimedia communication capability over packet based network.



Session Initiation Protocol

SIP is used to control the initiation, modification and termination of interactive multimedia sessions. The multimedia sessions may be established as audio or video calls among two or more parties or subscriber, chat sessions (audio or video chat) or game sessions.

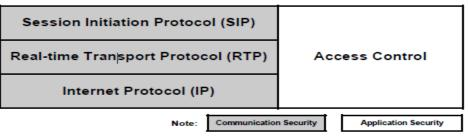
VOIP packet format [15]:

RTP Header: RTP is the real time transport protocol, used for the transmission of audio or video stream. This parameter is one of the important things for the VOIP application. RTP supports the samples to be reconstructed in the proper sequence of order and gives us a technique for the measurement of delay and jitter. The size of the header is 12 in bytes.

VOIP Codec:

The conversion process of analog waveform to the digital form is carried out by acodec. Various types codec present in real time application – GSM 6.10, G.711, G.729, G.723.1 etc. Codec samples the waveform at regular intervals and generates a value for each sample.

Three fundamental security requirements, named confidentiality, integrity and availability, have to be addressed:

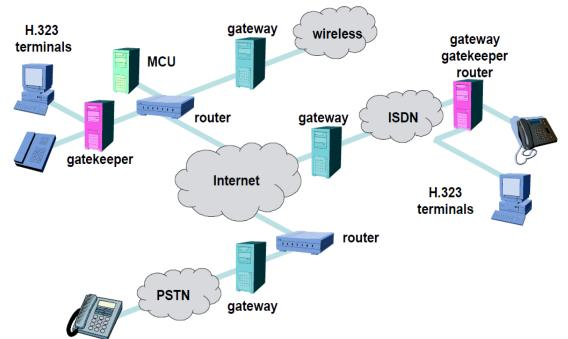


Attacks on VoIP

Attack	Defence				
Malicious code	Signature and anomaly detection				
Spam, SPIT	Filtering, black/white lists,				
	caller's reputation				
DoS, DDoS	Fair bandwidth share, rate				
	reduction				
Flash crowds	Server load balancing				

5. Discuss about the terminology and concept behind VOIP APR/MAY2017(16)

DSEC/ECE/QB

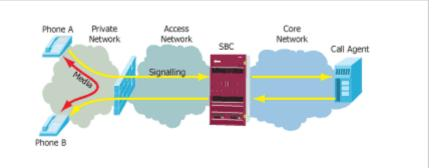


Terminals: LAN-based communication end-points

- ¿ Gateway (media and/or signaling):
 - Interface between packet- and circuit-switched networks
 - ? Media gateway: voice transcoding, protocol conversion
 - ? Media gateway controller: call handling, call state
 - ? Signaling gateway: signaling mediation

¿ Gatekeeper:

- Admission control, SNMP services, address translation
- ¿ MCU: Multipoint Control Unit:
 - Handling of broadcasts / conference calls

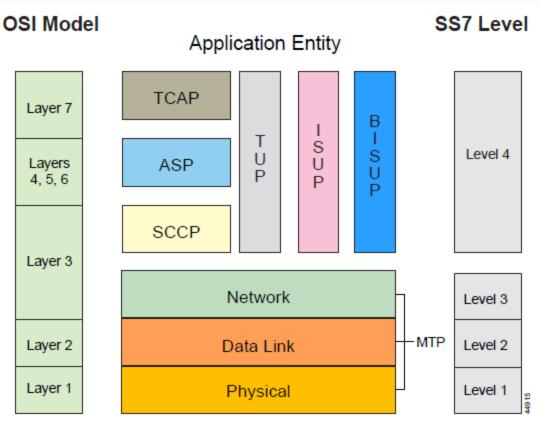


Anti-tromboning Back-to-Back User Agent Call Origination Chatter Bug Downstream QoS IP Multimedia Subsystem (IMS)

6. Explain ss7 protocol suit and also discuss ISUP call establishment and release in detail APR/MAY2015

Signaling System No. 7 (SS7) is a set of <u>telephony</u> <u>signaling</u> protocols developed in 1975, which is used to set up and <u>tear down</u> most of the world's <u>public switched telephone</u>

<u>network</u> (PSTN) telephone calls. It also performs number translation, <u>local number</u> <u>portability</u>, prepaid billing, <u>Short Message Service</u> (SMS), and other mass market services.



TCAP: Transaction Capabilities Application Part ASP: Application Service Part SCCP: Signaling Connection Control Part TUP: Telephone User Part ISUP: ISDN User Part BISUP: Broadband ISDN User Part MTP: Message Transfer Part

SS7 Level 1: Physical Connection

This is the physical level of connectivity, virtually the same as Layer 1 of the OSI model.

SS7 Level 2: Data Link

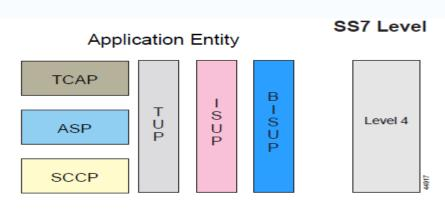
The data link level provides the network with sequenced delivery of all SS7 message packets.

SS7 Level 3: Network Level

The network level depends on the services of Level 2 to provide routing, message discrimination and message distribution functions.

- Message Discrimination determines to whom the message is addressed.
- Message Distribution is passed here if it is a local message.
- Message Routing is passed here if it is not a local message.
- SS7 Level 4: Protocols, User and Application Parts

Level 4 consists of several protocols, user parts and application parts



ТСАР

Transactional Capabilities Application Part (TCAP) facilitates connection to an external database.

ASP

Application Service Part (ASP) provides the functions of Layers 4 through 6 of the OSI model.

SCCP

Signaling Connection Control Part (SCCP) is a higher level protocol than MTP that provides endto-end routing

TUP

Telephone User Part (TUP) is an analog protocol that performs basic telephone call connect and disconnect.

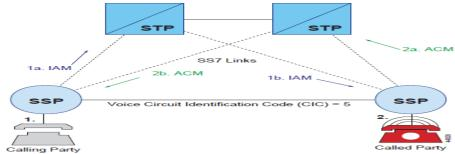
ISUP

ISDN User Part (ISUP) supports basic telephone call connect/disconnect between end offices. BISUP

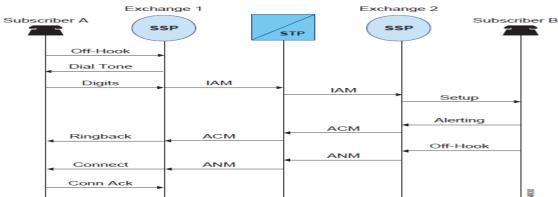
Broadband ISDN User Part (BISUP) is an ATM protocol intended to support services such as high-definition television (HDTV), multilingual TV, voice and image storage and retrieval, video conferencing, high-speed LANs and multimedia.

7. Discuss ISUP call establishment and release in detail

Call Initiated



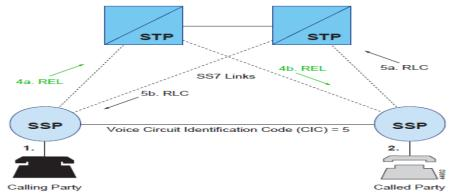
Calling party goes "off hook" on an originating switch (SSP) and dials the directory number of the called party.



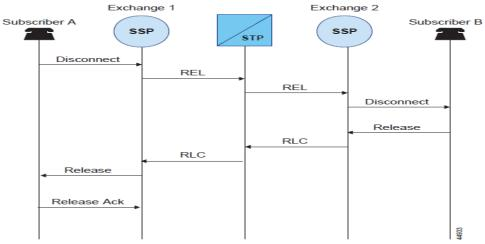
Destination switch (SSP) checks the dialed number against its routing table and confirms that the called party's line is available for ringing.

ISUP Call Released

If the calling party hangs up first, the originating switch sends an ISUP release message (REL) to release the trunk between the two switches. If the called party releases first, the destination switch sends an REL message to the originating switch to release the circuit.



When the destination switch receives the REL, it disconnects and idles the trunk, and transmits an ISUP release complete message (RLC) to the originating switch to acknowledge the release of the remote end of the circuit.



8. Explain CODEC methods

A codec is a device or <u>computer program</u> for <u>encoding</u> or <u>decoding</u> a <u>digital data</u> <u>stream</u> or <u>signal</u>.

There are many <u>codecs</u> for audio, video, fax and text. Below is a list of the most common codecs for VoIP. As a user, you may think that you have little to do with what these are, but it is always good to know a minimum about these, since you might have to make decisions one day relating codecs concerning VoIP in your business; or at least might one day understand some words in the Greek VoIP people speak! I won't drag you into all the technicalities of codecs, but will just mention them.

Codecs are used to convert an analog voice signal to digitally encoded version. Codecs vary in the sound quality, the bandwidth required, the computational requirements, etc. Each service, program, phone, gateway, etc typically supports several different codecs, and when talking to each other, negotiate which codec they will use.

AMR Codec

The AMR (Adaptive Multi-Rate) codec encodes narrowband (200-3400 Hz) signals at variable bit rates ranging from 4.75 to 12.2 kbps with toll quality speech starting at 7.4 kbps. AMR is the required standard codec for 2.5G/3G wireless networks based on GSM (WDMA, EDGE, GPRS). BroadVoice Codec

BroadVoice is based on Two-Stage Noise Feedback Coding (TSNFC) rather than the popular Code-Excited Linear Prediction (CELP) coding paradigm. BroadVoice has two variants: a 16 kb/s version called BroadVoice16 (BV16) for narrowband telephonebandwidth speech sampled at 8 kHz, and a 32 kb/s version called BroadVoice

DoD CELP

DoD CELP Codec also known as Federal Standard 1016. 4.8 Kbps

GIPS

GIPS <u>Global IP Sound</u> in the producer of a family of VOIP codecs and related software. GSM Codec

GSM (Global System for Mobile communications) is a cellular phone system standard popular outside the USA.

iLBC

iLBC is a VOIP codec originally created by <u>Global IP Sound</u> but made available (including its source code) under a restricted but free and fairly liberal license, including permission to modify.

ITU G.722

DSEC/ECE/QB

G.722	is	а	high	bit	rate	(48/56/64Kbps)	ITU	standard	codec.
u = =		-	8	~-•		(10/00/011000)		0.0000000000000000000000000000000000000	

ITU G.723.1

• G.723.1 is an <u>ITU</u> standard codec.

ITU G.726

G.726 is an ITU standard codec. This codec uses the Adaptive Differential Pulse Code Modulation (ADPCM) scheme.

UNIT V MULTIMEDIA NETWORKING

<u>PART – A</u>

1. Define packet jitter APR/MAY2017

Jitter in IP networks is the variation in the latency on a packet flow between two systems, when some packets take longer to travel from one system to the other. ... A jitter buffer (or de-jitter buffer) can mitigate the effects of jitter, either in the network on a router or switch, or on a computer

2. What is meant by RSVP APR/MAY2017

RSVP (Resource Reservation Protocol) is a set of communication rules that allows channels or paths on the Internet to be reserved for the <u>multicast</u> (one source to many receivers) transmission of video and other high-<u>bandwidth</u> messages. RSVP is part of the Internet Integrated Service (IIS) model, which ensures best-effort service, real-time service, and controlled link-sharing.

3. Define any 4 quality of service parameters related to multimedia data transmission NOV/DEC2015, APR/MAY2017

Decompression, Jitter removal

Error correction , GUI 4. What are the limitations of best effort service NOV/DEC2016

The limitations of best-effort service are packet loss, excessive end-To- end delay and packet jitter.

5. What is meant by streaming NOV/DEC2016

Streaming media is video or audio content sent in compressed form over the internet & played immediately. It avoids the process of saving the data to the hard. By streaming, a user need not wait to download a file to play it.

6. Why multimedia networking is needed APR/MAY2017

The importance of communications or networking for multimedia lies in the new applications that will be generated by adding networking capabilities to multimedia computers, and hopefully gains in efficiency and cost of ownership and use when multimedia resources are part of distributed computing systems.

7. Give the applications of real time streaming protocol APR/MAY2015

Real Time Streaming Protocol(RTSP) is used by the client application to communicate to the server information such as the requesting of media file, type of clients applications, mechanism of delivery of file & other actions like resume, pause, fast-forward & rewind. It is mostly used in entertainment & communication system to control streaming media servers.

8. Write the shortcomings of integrated services APR/MAY2015

The shortcomings of integrated service(intserv) is that, the per-flow resource reservation may give significant workload to routers & also it does not allow more qualitative definitions of service distinctions.

- 9. Mention the applications of multimedia networking.
 - Streaming Video
 - IP telephony
 - Internet Radio
 - Teleconferencing
 - Interactive games
 - Virtual worlds
 - Multimedia web

10. Name any two packet loss recovery schemes.

Packet loss recovery schemes includes Forward Error correction(FEC), interleaving an receiver-based repair.

<u>PART – B</u>

1. MULIMEDIA NETWORKING

Network provides application with level of performance needed for application to function.

Multimedia applications: network audio and video("continuous media")



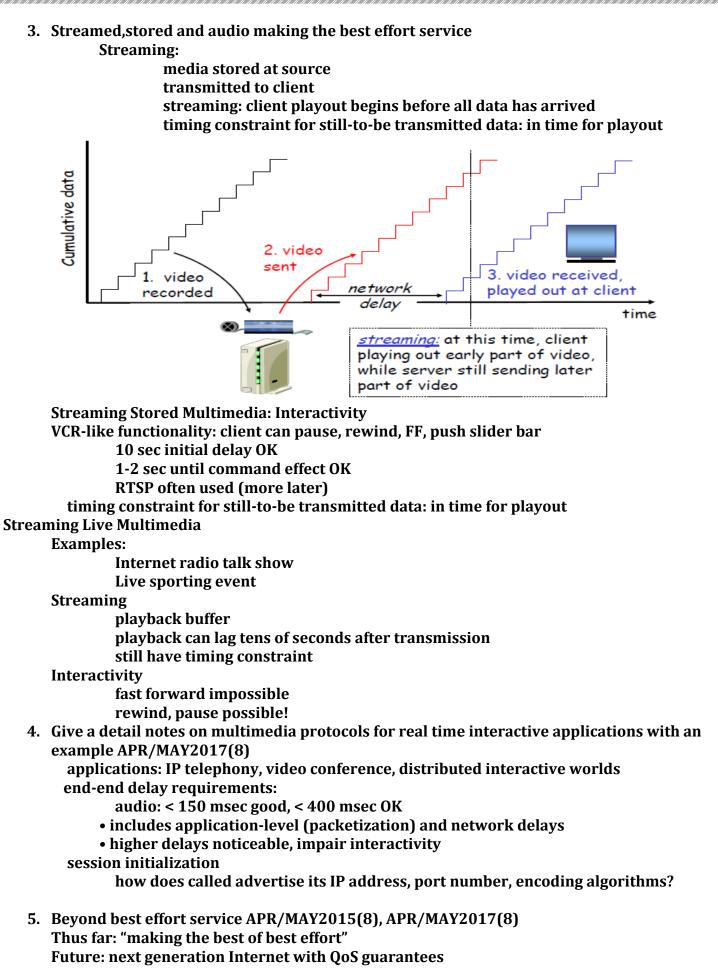
2. MM Networking Applications

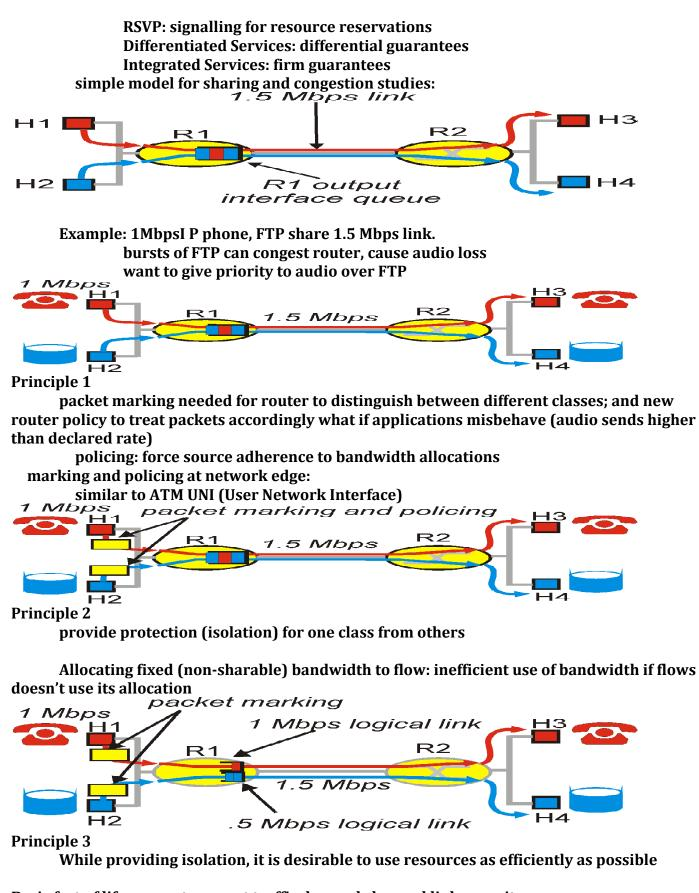
Classes of MM applications:

- 1) Streaming stored audio and video
- 2) Streaming live audio and video
- 3) Real-time interactive audio and video Fundamental characteristics:
- Typically delay sensitive
 - end-to-end delay
 - delay jitter
- But loss tolerant:

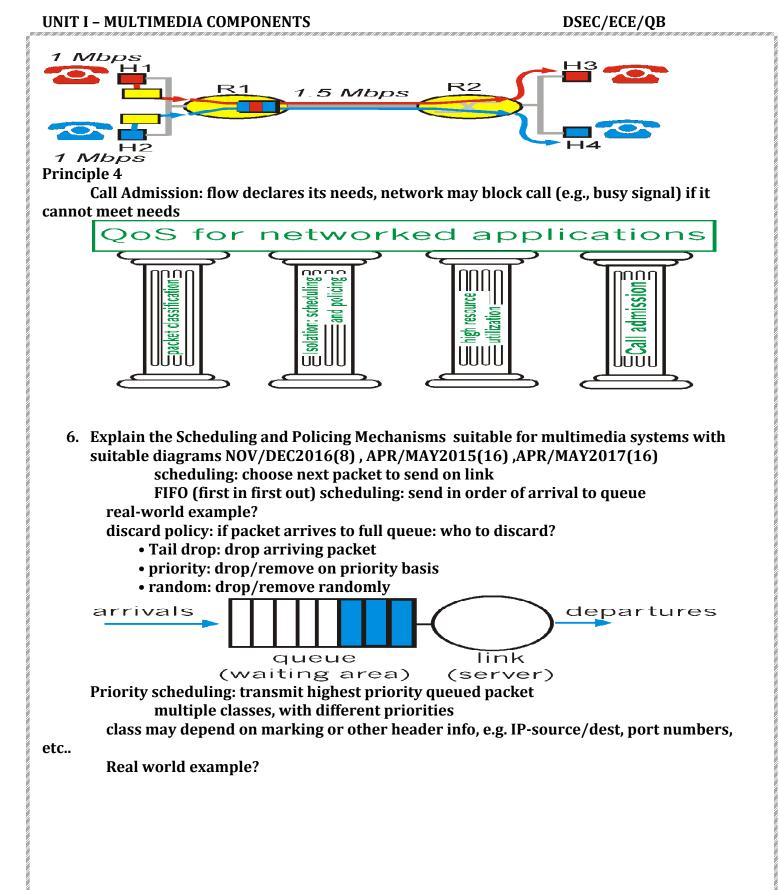
infrequent losses cause minor glitches

Antithesis of data, which are loss intolerant but delay tolerant.

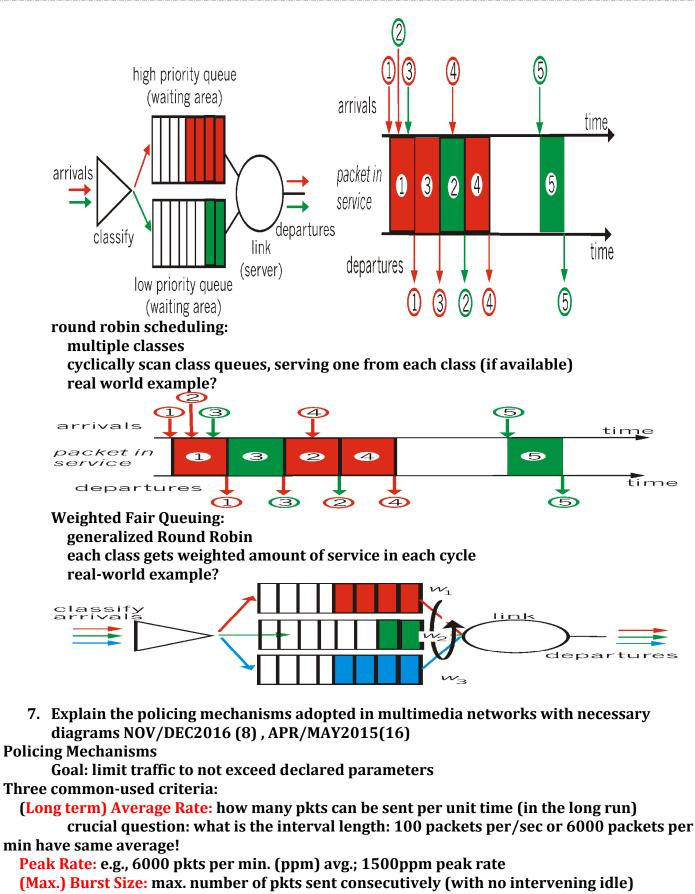




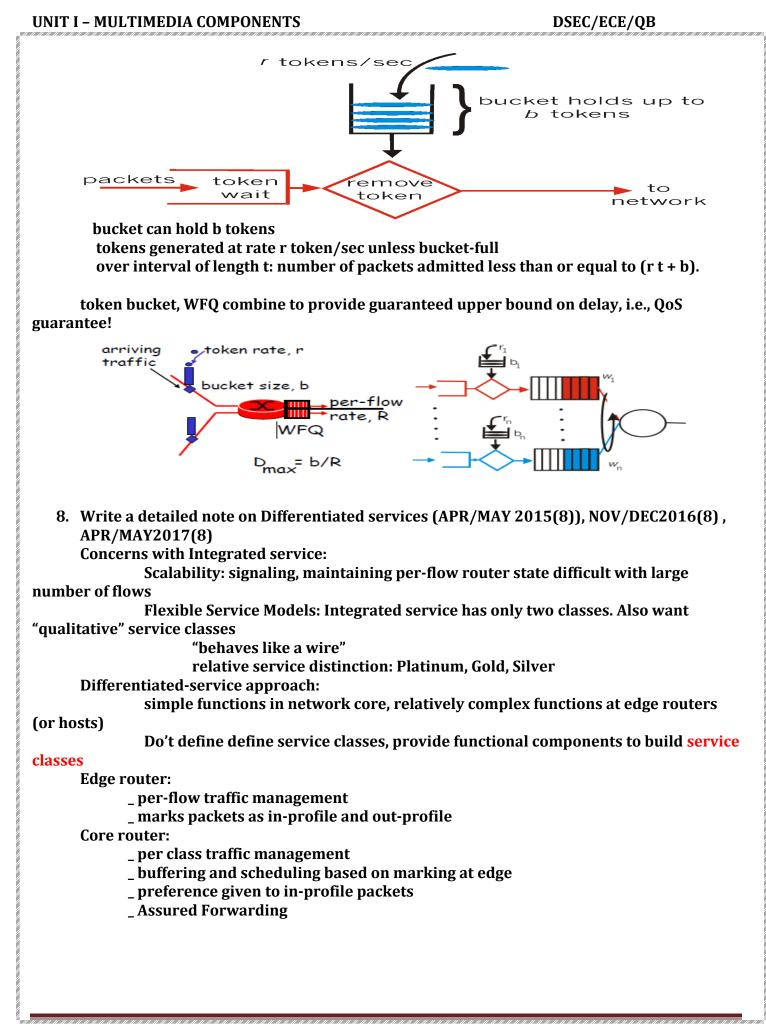
Basic fact of life: can not support traffic demands beyond link capacity

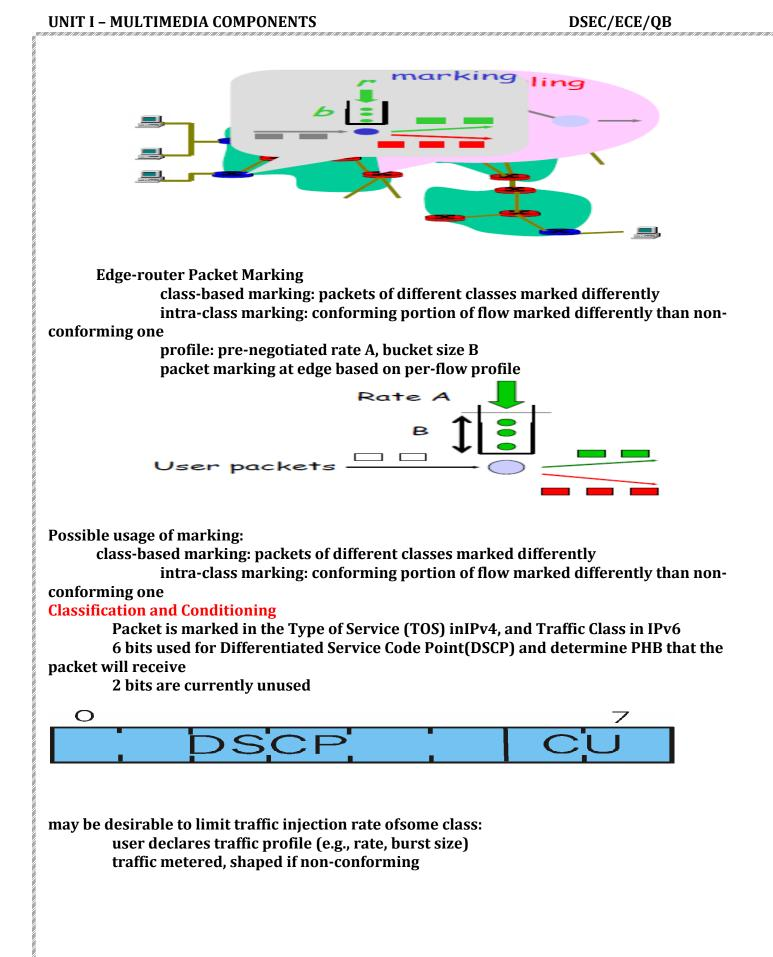


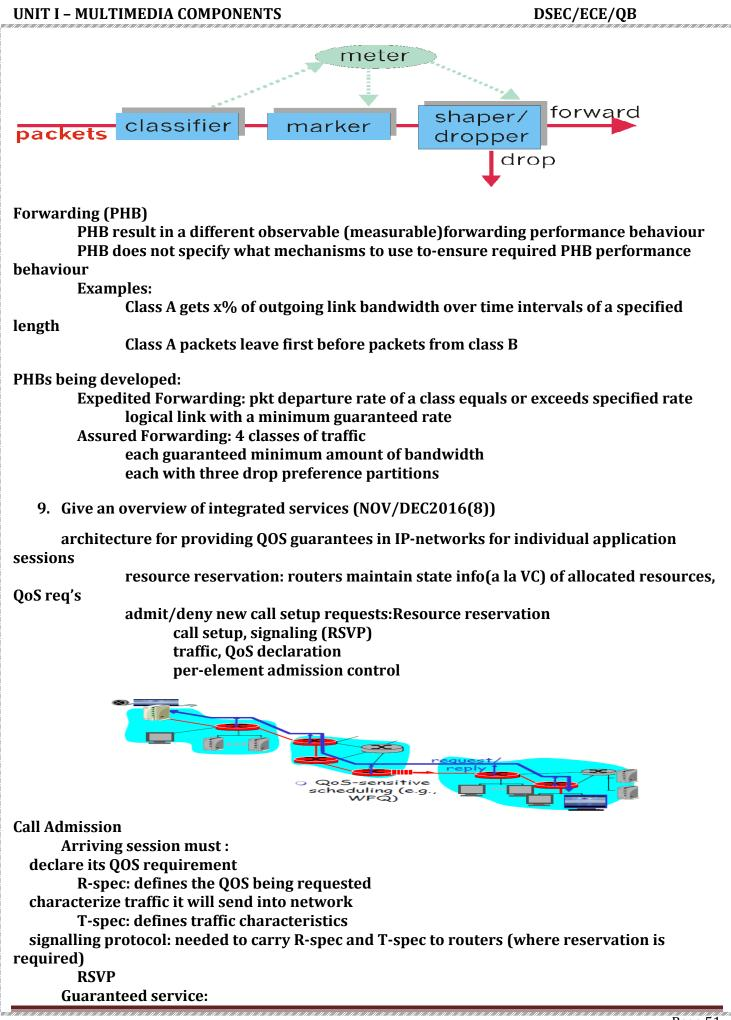
DSEC/ECE/QB



Token Bucket: limit input to specified Burst Size and Average Rate.








worst case traffic arrival: leaky-bucket-policed source

simple (mathematically provable) bound on delay[Parekh 1992, Cruz 1988]Controlled load service:

"a quality of service closely approximating the QoS that same flow would receive from an unloaded network element."



10.Explain the principle of RSVP (APR/MAY 2015(8)), APR/MAY2017(8), APR/MAY2017(8)

Connectionless (stateless) forwarding by IP routers + best effort service = no network signaling protocols in initial IP design

New requirement: reserve resources along end-to-end path (end system, routers) for QoS for multimedia applications

RSVP: Resource Reservation Protocol [RFC 2205]

"allow users to communicate requirements to network in robust and efficient way." i.e., signaling!

Earlier Internet Signaling protocol: ST-II [RFC 1819]

RSVP Design Goals

1. Accommodate heterogeneous receivers (different bandwidth along paths)

2. Accommodate different applications with different resource requirements

3. Make multicast a first class service, with adaptation to multicast group membership

4. Leverage existing multicast/unicast routing, with adaptation to changes in underlying unicast, multicast routes

5. Control protocol overhead to grow (at worst) linear in # receivers

6. Modular design for heterogeneous underlying Technologies

RSVP: overview of operation

Senders, receiver joins a multicast group

done outside of RSVP

Senders need not join group

sender-to-network signaling

path message: make sender presence known to routers

path teardown: delete sender's path state from routers

receiver-to-network signaling

reservation message: reserve resources from sender(s) to receiver

reservation teardown: remove receiver reservations

network-to-end-system signaling

path error

reservation error