DHANALAKSMI SRINIVASAN ENGINEERING COLLEGE PERAMBALUR-621212

Student Satisfaction Survey (2019-2020)

Guidelines for Students

Kindly fill the below questionnare:

Please confirm th	nis is the first an	d only time you answer	this survey.
	\ \ \ 7	1 \)]	

a)	Yes b)	No 🗖			
B) Age:	C) College Name:	:			
D) Gender:	a) Female 🔲 b) Male		c) Transgender		
E) What degree program are you pursuing now?a) Bachelor's □ b) Master's □					
F) Mention the Departments					

Instructions to fill the questionnaire

- All questions should be compulsorily attempted.
- Each question has five responses, choose the most appropriate one.
- The response to the qualitative question no. 21 is student's opportunity to give suggestions or improvements; she/he can also mention weaknesses of the institute here. (Kindly restrict your response to teaching learning process only)

Teaching–Learning and Evaluation Student Satisfaction

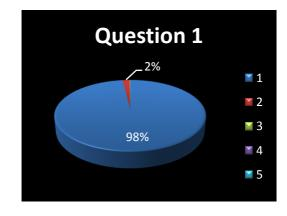
Survey on Teaching Learning Process

Survey was conducted to evaluate the performance of TLP process. Number of students participated were 1926.Following are questions for online student satisfaction survey regarding teaching learning process and their responses are recorded.

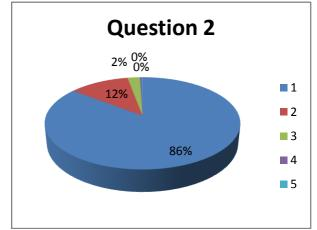
1. How much of the syllabus was covered in the class?4 –

85 to 100%

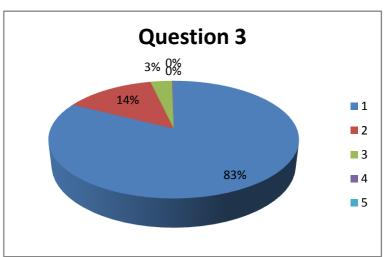
- 3 70 to 84%
- 2 55 to 69%
- 1-30 to 54%
- 0 –Below 30%



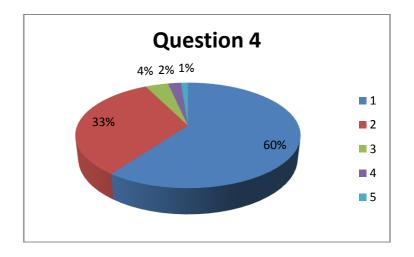
- 2. How well did the teachers prepare for the classes?
 - 4 Thoroughly
 - 3 Satisfactorily
 - 2 Poorly
 - 1 Indifferently
 - 0 Won't teach at all



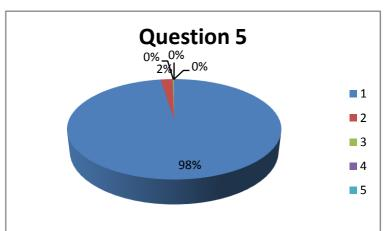
- 3. How well were the teachers able to communicate?
 - 4 Always effective
 - 3 Sometimes effective
 - 2 Just satisfactorily
 - 1-Generally ineffective
 - 0– Very poor communication



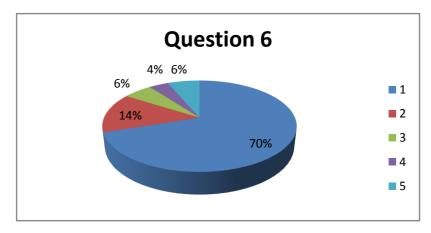
- 4. The teacher's approach to teaching can best be described as
 - 4-Excellent
 - 3 Very good
 - 2-Good
 - 1 Fair
 - 0–Poor



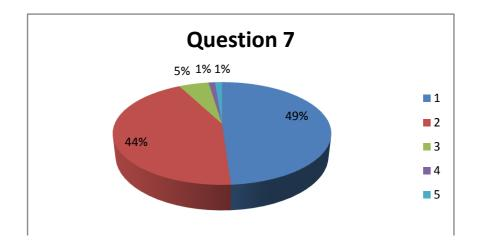
- 5. Fairness of the internal evaluation process by the teachers.
 - 4 Always fair
 - 3 Usually fair
 - 2 Sometimes unfair
 - 1 Usually unfair
 - 0– Unfair



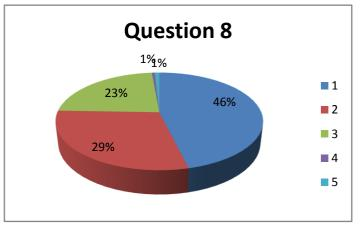
- 6. Was your performance in assignments discussed with you?
 - 4 Every time
 - 3 Usually
 - 2 Occasionally/Sometimes
 - 1 Rarely
 - 0–Never



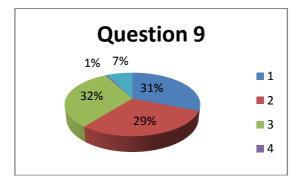
- 7. The institute takes active interest in promoting internship, student exchange, field visit opportunities for students.
 - 4-Regularly
 - 3 Often
 - 2 Sometimes
 - 1 Rarely
 - 0-Never



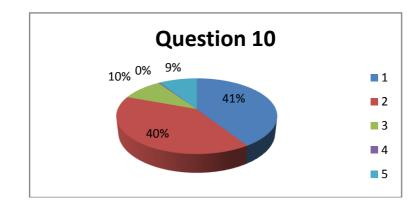
- 8. The teaching and mentoring process in your institution facilitates you in cognitive, social and emotional growth.
 - 4 Significantly
 - 3 Very well
 - 2 Moderately
 - 1 Marginally
 - 0– Not at all



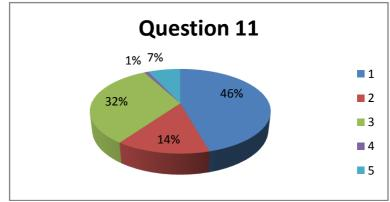
- 9. The institution provides multiple opportunities to learn and grow.
 - 4 Strongly agree
 - 3 Agree
 - 2-Neutral
 - 1 Disagree
 - 0- Strongly disagree



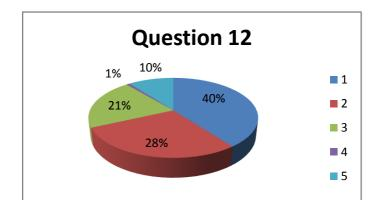
- 10. Teachers inform you about your expected competencies, course outcomes and programme outcomes.
 - 4 Every time
 - 3 Usually
 - 2-Occasionally/Sometimes
 - 1 Rarely
 - 0-Never



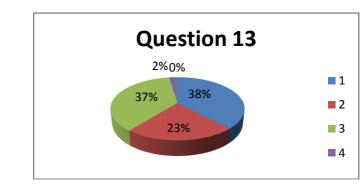
- 11. Your mentor does a necessary follow-up with an assigned task to you.
 - 4 Every time
 - 3 Usually
 - 2-Occasionally/Sometimes
 - 1 Rarely
 - 0 I don't have a mentor



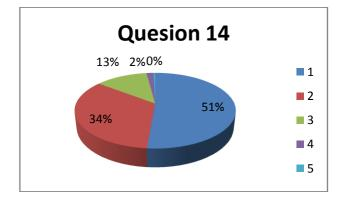
- 12. The teachers illustrate the concepts through examples and applications.
 - 4 Every time
 - 3 Usually
 - 2 Occasionally/Sometimes
 - 1-Rarely
 - 0 Never



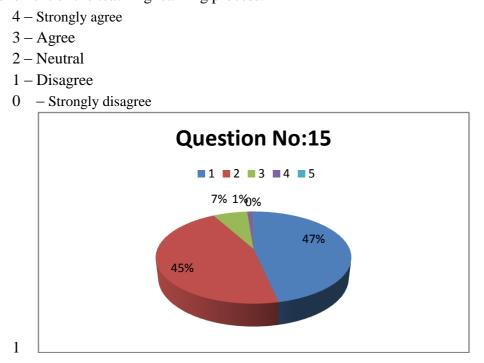
- 13. The teachers identify your strengths and encourage you with providing right level of challenges.
 - 4 Fully
 - 3 Reasonably
 - 2 Partially
 - 1 Slightly
 - 0– Unable to



- 14. Teachers are able to identify your weaknesses and help you to overcome them.
 - 4 Every time
 - 3-Usually
 - 2-Occasionally/Sometimes
 - 1 Rarely
 - 0 Never

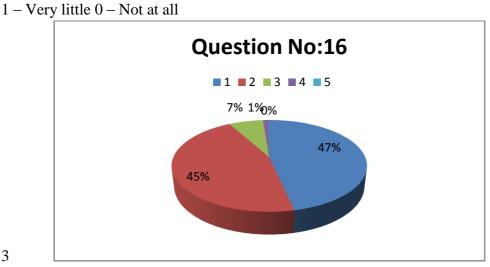


15. The institution makes effort to engage students in the monitoring, review and continuous quality improvement of the teaching learning process.



16. The institute/ teachers use student centric methods, such as experiential learning, participativelearning and problem solving methodologies for enhancing learning experiences.

- 4 To a great extent
- 3 Moderate
- 2 -Some what



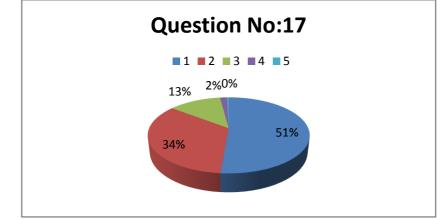
3

17. Teachers encourage you to participate in extracurricular activities

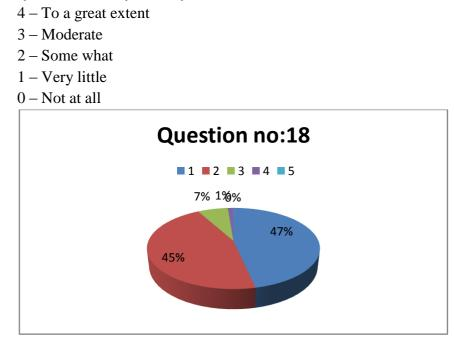
- 4 Strongly agree
- 3 Agree
- 2 Neutral

1 – Disagree

0 – Strongly disagree

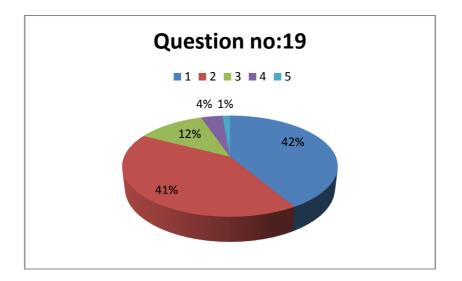


18.Efforts are made by the institute/ teachers to inculcate soft skills, life skills and employabilityskills to make you ready for the world of work.



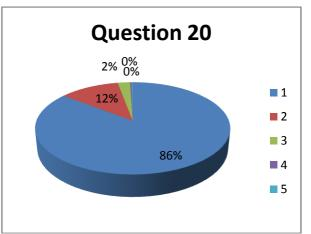
19.What percentage of teachers use ICT tools such as LCD projector, Multimedia, etc. whileteaching.

- 4 Above 90%
- 3 70 89%
- 2 50 69%
- 1 30 49%
- 0 Below 29%



20.The overall quality of teaching-learning process in your institute is very good

- 4 Strongly agree
- 3 Agree
- 2 Neutral
- 1 Disagree
- 0 Strongly disagree



21.Give three observation / suggestions to improve the overall teaching – learning experiencein your institution.

a)Conduct of experiments through simulation software

b)Learning materials in the form of booklet

c)Orientation programme in the form of bridge course as a pre-requisite.

d) Formulate mechanism which will identify strength and weakness of students and provide them right level of challenges and help them to overcome their weakness.

e) Enhance use of ICT in teaching

f) Active mentorship especially for career guidance.

PRINCIPAL, Dhanalakshmi Srinivasan Engineering College PERAMBALUR - 621 212, Tamil Nadu.